

Notice Calling for The Extraordinary General Meeting of Shareholders No. 1/2023

Thoresen Thai Agencies Public Company Limited

On Wednesday, 29 November 2023

At 13:30 hours

Meeting will be conducted via electronic means (e-EGM).

"No meeting venue or on-site registration is provided."



THORESEN THAI AGENCIES

PUBLIC COMPANY LIMITED

REG. NO. 0107537002737

1 November 2023

Subject: Notice Calling for the Extraordinary General Meeting of Shareholders

No. 1/2023

To: Shareholders

Enclosures:

- 1. Information Memorandum on the connected transaction in providing financial assistance in the form of loan to Mermaid Maritime Public Company Limited
- 2. Documents verifying eligibility to attend the e-EGM and voting method
- 3. Articles of Association of the Company in relation to the EGM
- 4. Guidelines for attending of Electronic Meeting via Inventech Connect
- 5. Proxy Forms (Form B and Form C) and Profiles of Independent Directors who are proposed to serve as a proxy for shareholders including a postage business envelope for returning a Proxy Form

NOTICE IS HEREBY GIVEN that the Extraordinary General Meeting of Shareholders No. 1/2023 ("EGM") of Thoresen Thai Agencies Public Company Limited (the "Company" or "TTA") will be convened as follows:

Date and time : Wednesday, 29 November 2023 at 13:30 hours

Means of the EGM : via Electronic Means ("e-EGM")

"No meeting venue or on-site registration"

Requesting username and : via Inventech Connect System

password to attend the Meeting (on business day during 22-29 November 2023

at 08:30 hours - 17:30 hours or until the end of the Meeting)

System available to attend the

Meeting on the Meeting day

: From 11:30 hours (2 hours prior to the Meeting time)

The agenda items for the e-EGM are as follows:

1. To consider and approve the provision of financial assistance in the form of loan in the amount of USD 50,000,000 to Mermaid Maritime Public Company Limited

Facts and Rationale:

Mermaid Maritime Public Company Limited ("MML"), which is listed on the Singapore Stock Exchange and is a subsidiary of the Company holding 58.22 percent of its total shares issued and paid-up, requires funds for enhancing the capabilities and as working capital for operations of cable laying and decommissioning T&I projects awarded by leading petroleum exploration and production companies in Thailand.

These contracts involve underwater installation and decommissioning work. MML is seeking funds in a total of USD 55,000,000 or approximately THB 1,999,162,000. Details are as follows:

- 1) The deposit for the purchase of equipment for cable installation, amounting to USD 5,000,000 or approximately THB 181,742,000, which is required in October 2023. It should be noted that MML received this amount from the Company on 29 September 2023, with an annual interest rate of 7.00 percent, payable over a period of 2 years, and without collateral.
- 2) The expenses for enhancing the capabilities of cable laying and investing in underwater exploration using remotely operated vehicles (ROVs) amounting to USD 20,000,000 or approximately THB 726,968,000. This tranche of fund is required in December 2023.
- 3) The expenditure for working capital in carrying out the decommissioning T&I project in the Gulf of Thailand, totaling USD 30,000,000 or approximately THB 1,090,452,000 as per the contract with a leading petroleum exploration and production company in Thailand, dated 10 August 2023. This tranche of fund is required by December 2023. It is anticipated that the total revenue for the decommissioning T&I project, amounting to approximately USD 456,974,199 or approximately THB 16,610,280,974, will begin to be recognized from the year 2023 to 2026. This constitutes 6.56 percent of the decommissioning T&I project's revenue and is calculated as borrowing costs.

Furthermore, the sources of funds that MML can obtain include capital increase, bond issuance, credit facilities from financial institutions, and loans from affiliated companies. However, with regard to capital increases, the timeframe for paying dividends to shareholders after such a capital increase would be longer than repaying loans. This is because MML needs to offset accumulated losses before it can proceed with dividend payouts. For loans from shareholders based on their proportional ownership, MML, as a company listed on the Singapore Stock Exchange, must obtain approval from shareholders beforehand. When considering bond issuance and credit facilities from financial institutions, MML has time constraints for fund utilization within October to December 2023. MML is currently in the process of seeking credit facilities from financial institutions and expects to receive approval in the first quarter of 2025. Therefore, when evaluating the suitability of the timeframe for fund utilization and the objectives of fund usage and source of fund, it was found that seeking credit facilities from financial institutions and loans from affiliated companies are the most suitable and aligned with the fund usage objectives. Thus, MML deems it necessary to request financial assistance in the form of loan of USD 50,000,000 or approximately THB 1,817,420,000, from TTA, in its capacity as the parent company, to meet the aforementioned fund requirements. Details are shown in the Information Memorandum on the connected transaction in providing financial assistance in the form of loan to MML, Enclosure 1.

Opinions of the Board of Directors:

The Board of Directors considered and deemed it appropriate to propose the e-EGM to consider and approve the provision of financial assistance in the form of loan in the amount of USD 50,000,000 or approximately THB 1,817,420,000 with 7.00 percent interest per annum, and due date in 3 years, to MML with the details as proposed. Additionally, it should be noted that the loan amount of USD 5,000,000 or approximately THB 181,742,000 must be used to

calculate the accumulated transaction size retrospectively in accordance with the Notification of Capital Market Supervisory Board No. TorChor 21/2551 Re: Rules on Connected Transactions, and Notification of the Board of Governors of the Stock Exchange of Thailand Re: Disclosure of Information and Other Acts of Listed Companies Concerning the Connected transactions, 2003.

USD 1: THB 36.3484, reference to foreign exchange rate announced by the Bank of Thailand as of 20 September 2023.

Voting:

This agenda item shall be resolved by not less than three-fourths of the votes of shareholders who are present at the e-EGM and are eligible to vote, excluding interested shareholders' equity, pursuant to the Notification of Capital Market Supervisory Board No.TorChor 21/2551 Re: Rules on Connected Transactions, and Notification of the Board of Governors of the Stock Exchange of Thailand Re: Disclosure of Information and Other Acts of Listed Companies Concerning the Connected Transactions, 2003.

<u>List of Shareholders who have no Rights to Vote on this Agenda item as of 10 October 2023*</u>

No.	Shareholders	Number of Shares	Percentage of Total Issued and Paid-up Shares
1.	Mr. Chalermchai Mahagitsiri /1	427,679,159	23.47
	 Mr. Chalermchai Mahagitsiri 	277,679,159	15.24
	 Credit Suisse AG, Singapore Branch 	150,000,000	8.23
2.	Ms. Ausana Mahagitsiri	99,866,937	5.48
3.	Mr. Prayudh Mahagitsiri /2	110,152,458	6.04
	 Mr. Prayudh Mahagitsiri 	87,531,758	4.80
	 DBS Bank Ltd. AC DBS Nominees-PB Clients 	22,620,700	1.24
4.	Mrs. Suvimol Mahagitsiri	41,625,623	2.28
5.	Mr. Prasert Bunsumpun	182,000	0.01

^{*} The latest book closing of TTA

Remark

Mr. Chalermchai Mahagitsiri indirectly held 150,000,000 shares under a custodian account. The combined shares of Mr. Chalermchai Mahagitsiri both direct and indirect is totalling 427,679,159 shares or 23.47 percent of the total issued and paid-up shares of the Company.

Mr. Prayudh Mahagitsiri indirectly held 22,620,700 shares under a custodian account. The combined shares of Mr. Prayudh Mahagitsiri both direct and indirect is totalling 110,152,458 shares or 6.04 percent of the total issued and paid-up shares of the Company.

2. To consider other businesses (if any)

The Company has fixed the Record Date on 10 October 2023 on which the shareholders are entitled to attend and vote at the e-EGM.

A shareholder may appoint a proxy to attend the e-EGM and vote on his/her/its behalf by completing and signing, including affixing a duty stamp to Proxy Form as per Enclosure 5. If a shareholder wishes to give a proxy to an independent director, that shareholder may appoint **Mr. Somboonkiat Kasemsuwan or Mr. Santi Bangor or Mr. Cherdpong Siriwit,** the Company's Independent Director, as a proxy. Their profiles are shown in Enclosure 5. The Proxy Form, together with all documents, are to be sent to the Company Secretary Department by post at the Company's address at No. 26/26-27 Orakarn Building, 8th Floor, Soi Chidlom, Ploenchit Road, Lumpinee, Pathumwan, Bangkok 10330 to reach preferably by 24 November 2023.

Should any shareholder wish to raise any question or give any comment to the Company in advance, please e-mail <u>COR@thoresen.com</u> and specify your questions with your name, last name, phone number, email address (if any) preferably by 28 November 2023.

Sincerely yours, By resolutions of the Board of Directors' Meeting:

Mr. Chalermchai Mahagitsiri Director,

President & Chief Executive Officer

Information Memorandum on the Connected Transaction in Providing Financial Assistance in the Form of Loan to Mermaid Maritime Public Company Limited

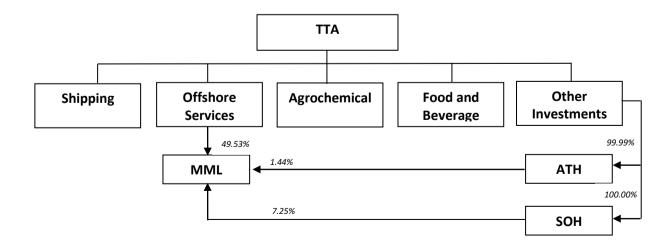
With reference to Thoresen Thai Agencies Public Company Limited ("TTA" or the "Company") in its Board of Directors' Meeting No. 06/2023 held on 25 September 2023 passed the resolution that it deemed appropriate to propose the Extraordinary General Meeting of Shareholders No. 1/2023 ("e-EGM") to consider and approve the provision of financial assistance in the form of loan to Mermaid Maritime Public Company Limited ("MML"), listed on the Singapore Stock Exchange. MML is a subsidiary of the Company holding 58.22 percent of its total shares issued and paid-up. Details of which are as follows:

1. Date of Transaction

The Company will be able to enter into the transaction after obtaining approval from the e-EGM. The transaction and amount of each financial assistance will be determined by MML's funding requirement and the Company's ability to provide financial assistance at any given time.

2. Parties Involved and Relationship With the Company

- Lender: Thoresen Thai Agencies Public Company Limited or TTA
 - A shareholder of MML holding 58.22 percent of the total shares issued and paid-up, directly and indirectly. [Holding directly 49.53 percent and indirectly, through two of its 99.99 and 100 percent owned subsidiaries, 1.44 percent through Athene Holdings Ltd. ("ATH") and 7.25 percent through Soleado Holdings Pte. Ltd. ("SOH"), respectively].
- Borrower: Mermaid Maritime Public Company Limited or MML
 - Primary Activity: Offshore services investments
 - A subsidiary of TTA holds 58.22 percent of the total shares issued and paid-up, directly and indirectly through ATH and SOH. MML is listed on the Singapore Stock Exchange.
- Shareholding Structure Chart:



In 1H/2023, TTA had revenue of THB 10,766,771,757, which Offshore Services Group (MML) accounted for 33.60 percent of TTA total revenue. MML had revenue of THB 3,617,557,505, increasing 12.19 percent YoY from almost every service. MML's revenue structure consists of subsea inspection, repair, and maintenance (subsea-IRM) 59.71 percent, cable laying 22.08 percent, and decommissioning and transportation & installation (decommissioning T&I) 18.21 percent.

• Name of Connected Persons:

Directors

TTA	MML
1. Mr. Prasert Bunsumpun	1. Mr. Prasert Bunsumpun
2. Mr. Chalermchai Mahagitsiri	2. Mr. Chalermchai Mahagitsiri
3. Dr. Jean Paul Thevenin	3. Dr. Jean Paul Thevenin
4. Ms. Ausana Mahagitsiri	
5. Mr. Kamolsut Dabbaransi	

Shareholders

Name	TTA		MML	
	(as of 10 October 2023*)		(as of 10 Augus	st 2023**)
	Number of	Percent	Number of	Percent
	Shares		Shares	
1. TTA Group	-	-	822,908,013	58.22
■ TTA	-	=	700,000,000	49.53
■ ATH	-	=	20,398,420	1.44
■ SOH	-	=	102,509,593	7.25
2. Mr. Chalermchai Mahagitsiri ^{/1}	427,679,159	23.47	150,461,660	10.65
■ Mr. Chalermchai Mahagitsiri	277,679,159	15.24		
■ Credit Suisse AG, Singapore Branch	150,000,000	8.23		
3. Ms. Ausana Mahagitsiri	99,866,937	5.48	63,588,647	4.50
4. Mr. Prayudh Mahagitsiri ^{/2}	110,152,458	6.04	54,536,882	3.85
■ Mr. Prayudh Mahagitsiri	87,531,758	4.80		
■ DBS Bank Ltd. AC DBS Nominees-PB	22,620,700	1.24		
Clients				
5. Mrs. Suvimol Mahagitsiri	41,625,623	2.28	=	-
6. Mr. Prasert Bunsumpun	182,000	0.01	=	-

^{*} The latest book closing of TTA

Remark

• Reasonableness, necessity, and benefits when the person who may have conflicts of interest holds more than 10.00 percent of MML's total voting shares

Mr. Chalermchai Mahagitsiri has high credential experience and knowledge in marine transportation and business related to offshore services businesses as well as management experience in joint ventures with leading international companies such as the first-ranked company in global food and beverage

^{**} The latest information from MML

Mr. Chalermchai Mahagitsiri indirectly held 150,000,000 shares under a custodian account. The combined shares of Mr. Chalermchai Mahagitsiri both direct and indirect is totaling 427,679,159 shares or 23.47 percent of the total issued and paid-up shares of the Company.

Mr. Prayudh Mahagitsiri indirectly held 22,620,700 shares under a custodian account. The combined shares of Mr. Prayudh Mahagitsiri both direct and indirect is totaling 110,152,458 shares or 6.04 percent of the total issued and paid-up shares of the Company.

manufacturers and the world's sixth-ranked steel producer in South Korea. Hence, Mr. Chalermchai Mahagitsiri's expertise and credentials are widely acknowledged internationally. Moreover, Mr. Chalermchai's international business networks are important success factor for MML to build credential and gain trust from international counterparties in various regions of the world including the Middle East, North Africa, and Southeast Asia. Moreover, MML is a listed company on the Singapore Stock Exchange. Mr. Chalermchai's shareholding in MML provides confidence to stakeholders, local and international investors, and joint venture counterparties under MML's subsidiary, for example, the development of robotic and artificial intelligence technologies for subsea-IRM services. This technology will increase the company's core competency to compete in subsea-IRM services business more effectively and result in earnings growth.

3. General Characteristics of Transaction

MML mainly provides complete offshore services focusing on engineering works that require specially designed ships and equipment such as underwater diving equipment, remotely operated vehicles (ROVs), and expertise which can be divided into 3 business segments: 1) Inspection, Repair and Maintenance or subsea-IRM, 2) cable laying, and 3) decommissioning T&I and petroleum production platform and pipelines. MML needs a working capital for operating the cable laying project. This requires working capital in the total amount of USD 55,000,000 or approximately THB 1,999,162,000, with details as follows.

- 1) The deposit for the purchase of equipment for cable installation, amounting to USD 5,000,000 or approximately THB 181,742,000, which is required in October 2023. It should be noted that MML received this amount from the Company on 29 September 2023, with an annual interest rate of 7.00 percent, payable over a period of 2 years, and without collateral.
- 2) The expenses for enhancing the capabilities of cable laying and investing in underwater exploration using remotely operated vehicles (ROVs) amounting to USD 20,000,000 or approximately THB 726,968,000. This tranche of fund is required in December 2023.
 - It is expected that revenue recognition for the cable laying project, amounting to approximately USD 222,190,000 or approximately THB 8,076,250,996, will commence from the year 2024 to 2026. This amount represents the borrowing costs for the purchase of equipment for cable installation, enhancements to improve the capabilities for cable laying, and the investment in underwater exploration work using remotely operated vehicles (ROVs), totaling USD 25,000,000 or approximately THB 908,710,000. This accounts for 11.25 percent of the cable laying project's revenue. The details of the borrowing costs are as follows:
 - For the expenses related to upgrading the system for the cable laying project to expand the scope of operations, enhance the capabilities for cable laying, and improve the quality of operations to make them more efficient, the amount is USD 16,000,000 or approximately THB 581,574,400.
 - For the investment expenses related to underwater exploration work using remotely operated vehicles (ROVs) to invest in equipment for use in remotely operated vehicles (ROVs), as well as operational costs to help MML improve its efficiency in providing subsea engineering business services, the amount is USD 9,000,000 or approximately THB 327,135,600.

3) The expenditure for working capital in carrying out the decommissioning T&I project in the Gulf of Thailand, totaling USD 30,000,000 or approximately THB 1,090,452,000 as per the contract with a leading petroleum exploration and production company in Thailand, dated 10 August 2023. This tranche of fund is required by December 2023. It is anticipated that the total revenue for the decommissioning T&I project, amounting to approximately USD 456,974,199 or approximately THB 16,610,280,974, will begin to be recognized from the year 2023 to 2026. This constitutes 6.56 percent of the decommissioning T&I project's revenue and is calculated as borrowing costs.

Furthermore, the sources of funds that MML can obtain include capital increase, bond issuance, credit facilities from financial institutions, and loans from affiliated companies. However, with regard to capital increases, the timeframe for paying dividends to shareholders after such a capital increase would be longer than repaying loans. This is because MML needs to offset accumulated losses before it can proceed with dividend payouts. For loans from shareholders based on their proportional ownership, MML, as a company listed on the Singapore Stock Exchange, must obtain approval from shareholders beforehand. When considering bond issuance and credit facilities from financial institutions, MML has time constraints for fund utilization within October to December 2023. MML is currently in the process of seeking credit facilities from financial institutions and expects to receive approval in the first quarter of 2025. Therefore, when evaluating the suitability of the timeframe for fund utilization and the objectives of fund usage and source of fund, it was found that seeking credit facilities from financial institutions and loans from affiliated companies are the most suitable and aligned with the fund usage objectives. Thus, MML deems it necessary to request financial assistance in the form of loan of USD 50,000,000 or approximately THB 1,817,420,000, from TTA, in its capacity as the parent company, to meet the aforementioned fund requirements, subject to the significant terms and conditions outlined as follows:

- Non-revolving loan amount: USD 50,000,000 or approximately THB 1,817,420,000 (USD 1: THB 36.3484, reference to foreign exchange rate announced by the Bank of Thailand as of 20 September 2023).
- Interest rate: 7.00 percent per annum which is TTA cost of fund plus risk premium
- Maturity date: within 3 years
- Collateral: none
- Purpose of providing financial assistance: to provide working capital to operate in decommissioning T&I and cable laying projects of MML
- Conditions that may affect the rights of shareholders: None
- In the past, MML has raised capital for investment and operational activities by seeking credit facilities from financial institutions and loans from affiliated companies. As of 10 October 2023, MML had a total of USD 25,380,000 in credit facilities from financial institutions and a total of USD 34,000,000 in loans between the Company. The details of the loans between the Company as of 10 October 2023 are as follows:

Summary of TTA financial assistance to MML and its subsidiaries as of 10 October 2023

Type of	Date of Providing	Principal	Outstanding	Guarantee	Objective
Financial	Financial Assistance	Amount	Amount	Fee per	
Assistance				Annum/	
				Interest	
				Rate	
		(MUSD)	(MUSD)	(Percent)	
	16 September 2021	2.75	1.85	0.50	Guarantee a loan for working capital
Corporate Guarantee	21 September 2023*	3.00	-	0.50	Guarantee a loan for working capital
	21 September 2023*	5.95	-	1.00	Guarantee a loan for investment
Total Corp	orate Guarantee Amount	11.70	1.85		

	27 December 2021	5.00	5.00	7.00	Working capital
	16 December 2022	4.00	4.00	7.00	Working capital
	10 February 2023	7.50	7.50	7.00	Working capital
Loan	27 April 2023	12.50	12.50	7.00	Working capital
	25 September 2023	5.00	5.00	7.00	Investment
	Subject to approval by the e-EGM	50.00	-	7.00	Investment and working capital
Total Loan Amount		84.00	34.00		
Grand Total Amount of Financial Assistance to MML		95.70	35.85		
		95.70 35.85			

^{*} MML plans to draw down within December 2023

Remark In the past, MML has had a clean record of never default payments both principal and interest to the Company.

4. Type and Size of Transaction

This transaction is considered a connected transaction involving the provision of financial assistance to a company that TTA holds more shares than the connected person according to the Notification of Capital Market Supervisory Board No. TorChor 21/2551 Re: Rules on Connected Transactions, and Notification of the Board of Governors of the Stock Exchange of Thailand Re: Disclosure of Information and Other Acts of Listed Companies Concerning the Connected transactions, 2003 (the "Notifications"). Total value of the Transaction is USD 55,419,847 (principal and interest over the loan period, calculated based on the interest that will accrue from 1 December 2023) or approximately THB 2,014,422,767 (USD 1: THB 36.3484, reference to foreign exchange rate announced by the Bank of Thailand as of 20 September 2023), or equivalent to 9.08 percent of the Company's Net Tangible Assets ("NTA") according to the latest consolidated financial statements as of 30 June 2023.

When combining the size of this transaction and the connected transactions undertaken by the Company during the past six months based on the aforementioned Notifications, this results in the total value of transactions of 11.81 percent of NTA, these items consist of 1) Loan of 5,000,000 with a total value of USD 5,570,000 (principal and interest over the loan period) or approximately THB 202,460,588 or equivalent to 0.91 percent of NTA, 2) Loan of USD 50,000,000 with a total value of USD 55,419,847 (principal and interest over

the loan period, calculated based on the interest that will accrue from 1 December 2023), or approximately THB 2,014,422,767 or equivalent to 9.08 percent of NTA, 3) Corporate guarantee of USD 3,000,000 with a total value of USD 3,773,598 (principal and interest over the loan period), or approximately THB 137,164,249 or equivalent to 0.62 percent of NTA, 4) Corporate guarantee of USD 5,950,000 with a total value of USD 7,343,682 (principal and interest over the loan period), or approximately THB 266,931,091 or equivalent to 1.20 percent of NTA, exceeding 3 percent of the Company's NTA according to the latest consolidated financial statements as of 30 June 2023; therefore, the Company is required to:

- (a) disclose the information of the transaction to the Stock Exchange of Thailand;
- (b) appoint an independent financial advisor, whereby the Company appointed **Avantgarde Capital Co., Ltd.** as an independent financial advisor to provide an opinion on the Company's connected transaction to the shareholders for consideration and approval of the transaction and deliver such opinion to the Securities and Exchange Commission ("SEC") and the Stock Exchange of Thailand ("SET"); and
- (c) seek approval for entering into the Company's connected transaction from a shareholders' meeting with votes of not less than three-fourths of the total votes of the shareholders attending the meeting and having the right to vote, excluding interested shareholders, where the Company must send a notice of such meeting to the shareholders at least 14 days prior to the meeting date.

In this regard, items 1), 3), and 4) must be used to calculate the accumulated transaction size retrospectively in accordance with the Notification of Capital Market Supervisory Board No. TorChor 21/2551 Re: Rules on Connected Transactions, and Notification of the Board of Governors of the Stock Exchange of Thailand Re: Disclosure of Information and Other Acts of Listed Companies Concerning the Connected transactions, 2003.

5. Expected Benefit to be Received

TTA will receive a return at an interest rate of 7.00 percent per annum, which is TTA cost of fund plus risk premium that is in line with investment policy of the Company that the interest rate received must be greater than the Company cost of fund. In addition, the interest rate received is higher than the deposit rate derived from financial institutions and also higher than the return from investing in 3-year investment-grade bonds. This transaction is also regarded as financial assistance in provision of working capital to the subsidiary.

Considering MML's operating results in 1H/2023, there was a net loss of THB 54,152,887, increasing 69.90 percent from the same period last year. The loss in 1H/2023 was from the loss in 1Q/2023 of THB 166,065,112, increasing 37.21 percent from the same period last year and net profit in the 2Q/2023 of THB 111,912,225 increasing 32.38 percent from the same period last year. Due to the increased utilization rate of offshore engineering vessels, which reached 98.67 percent during 1H/2023, compared to 70.90 percent in the same period of the previous year, profits have consequently increased by 203.74 percent, totaling THB 641,903,593. The gross profit rate has similarly risen from 6.55 percent in 1H/2022 to 17.74 percent. Furthermore, as of 30 June 2023, MML had a Debt Service Coverage Ratio (DSCR) of 1.03, indicating a high debt repayment capability. MML anticipates being able to service its debt effectively. In addition, MML has signed a contract to provide decommissioning T&I services with leading petroleum exploration and production companies. Consequently, MML has a record high order book at

the end of August 2023, amounting to USD 727,811,544, which the order book from decommissioning T&I and cable laying account for 72.87 percent of the order book, compared to 27.13 percent at the quarter-end 2Q/2022. In this regard, revenues from decommissioning T&I and cable laying totaled THB 1,456,793,151 in 1H/2023, in line with revenue of THB 1,480,782,895 in 1H/2022. Therefore, expanding business to operating decommissioning T&I and cable laying services resulted in a more balanced and diversified revenue structure and less dependency on revenue from subsea-IRM business. Furthermore, MML would have the opportunity to expand services in this business in the future with other leading petroleum exploration and production companies referencing works and success in decommissioning T&I work for leading petroleum exploration and production companies. Therefore, receiving financial assistance from TTA will provide MML with the potential for sustainable business expansion and stable revenue, accordingly TTA's consolidated financial statements improve.

6. Source of Fund

The source of funds will derive from the internal cash flow of the Company. As of 30 June 2023, cash and cash equivalents were reported at THB 5,647,197,471, while other financial assets were reported at THB 1,134,317,810, according to TTA's separate financial statements. After the cash reservation for future investments and debentures repayments, TTA still has sufficient funds available to provide financial assistance to MML. The Company's financial projections for the period 2023 - 2026 indicate that there is sufficient cash to repay the bond. Details are as follows:

Debenture	Outstanding	Issued Date Maturity [Maturity Data	Term	TTM ^{/2}	Coupon
List	(MTHB)		Maturity Date	(Yrs.)	(Yrs.)	(Percent/Year)
TTA239A ^{/1}	1,500.00	26 March 2021	26 September 2023	2.50	0.24	5.00
TTA252A	800.00	11 November 2021	11 February 2025	3.25	1.38	4.75
TTA265A	1,200.00	11 November 2021	11 May 2026	4.50	2.62	5.10
TTA26OA	1,698.10	19 January 2023	19 October 2026	3.75	3.06	4.40
Total	5,198.10					

Source The Company's information as of 30 June 2023

Remark $\,\,^{\prime 1}$ The Company has repaid its bonds on 26 September 2023

7. Directors Having Conflicts of Interest and/or Directors Being Connected Persons

Mr. Prasert Bunsumpun, Mr. Chalermchai Mahagitsiri, Dr. Jean Paul Thevenin are directors of the Company and also serve as directors of MML, Ms. Ausana Mahagitsiri is the younger sister of Mr. Chalermchai Mahagitsiri, and Mr. Kamolsut Dabbaransi is the brother-in-law of Mr. Chalermchai Mahagitsiri, the Company's directors being the connected persons, abstained from participation and voting on this matter.

8. Opinions of the Board of Directors

The Board of Directors (excluding interested directors) has carefully considered this transaction and has the opinion that entering into such a transaction is appropriate and beneficial to the Company and its shareholders. The financial assistance to MML will be used for enhancing the capabilities and as working

^{/2} Time to Maturity

capital for operations of cable laying and decommissioning T&I projects awarded by leading petroleum exploration and production companies in Thailand. MML will receive the payment after delivering works. Therefore, this working capital will enable MML to operate the awarded project more smoothly and deliver work to customers to recognize revenue in line with the business plan. As a result, MML will generate higher income and achieve diversified revenue portfolio and reduce revenue dependency from the original core business—subsea-IRM business. Furthermore, MML would have the opportunity to expand services in this business in the future with other leading petroleum exploration and production companies referencing works and success in decommissioning T&I work for leading petroleum exploration and production companies. Therefore, receiving financial assistance from TTA will provide MML with the potential for sustainable business expansion and stable revenue, accordingly TTA's consolidated financial statements improve. Moreover, the decommissioning T&I project's customer is a leading petroleum exploration and production company in Thailand who is a long-standing customer with good credit history. In conclusion, this financial assistance will enable MML to operate smoothly, increasing its revenue and net profit which will result in an increase in revenue and net profit of TTA's consolidated financial statements as well. It is anticipated that this will result in higher dividend payments for the Company.

Furthermore, the sources of funds that MML can obtain include capital increase, bond issuance, credit facilities from financial institutions, and loans from affiliated companies. However, with regard to capital increases, the timeframe for paying dividends to shareholders after such a capital increase would be longer than repaying loans. This is because MML needs to offset accumulated losses before it can proceed with dividend payouts. For loans from shareholders based on their proportional ownership, MML, as a company listed on the Singapore Stock Exchange, must obtain approval from shareholders beforehand. When considering bond issuance and credit facilities from financial institutions, MML has time constraints for fund utilization within October to December 2023. MML is currently in the process of seeking credit facilities from financial institutions and expects to receive approval in the first quarter of 2025. Therefore, when evaluating the suitability of the timeframe for fund utilization and the objectives of fund usage and source of fund, it was found that seeking credit facilities from financial institutions and loans from affiliated companies are the most suitable and aligned with the fund usage objectives. Thus, MML deems it necessary to request financial assistance in the form of loan of USD 50,000,000 or approximately THB 1,817,420,000, from TTA, in its capacity as the parent company, to meet the aforementioned fund requirements. If MML secures credit facilities approval from financial institutions, the funds will be utilized to repay the Company's prior loans. It is important to note that MML has a history of consistently meeting its obligations by making principle and interest payments to the Company without any defaults.

The Company will receive a return at an interest rate of 7.00 percent per annum, which is the Company cost of fund plus risk premium that is in line with investment policy of the Company that the interest rate received must be greater than the Company cost of fund. In addition, the interest rate received is higher than the deposit rate derived from financial institutions and also higher than the return from investing in 3-year investment-grade bonds. This transaction is also regarded as financial assistance in provision of working capital to the subsidiary.

9. Opinions of the Audit Committee

The Audit Committee has considered and reviewed the reasonableness of this transaction and has no objection to proceeding or a different opinion from the Board under Item 8.

10. The Company Information and Business Summary

Business overview of TTA

Thoresen Thai Agencies Public Company Limited or TTA is a holding company that strategically invests in other companies through shareholding with appropriate diversification both domestically and internationally. TTA's strategic business portfolio is categorized into 5 business segments as follows:

- 1. Shipping operates under the brand name "Thoresen Shipping", which is an internationally acclaimed participant in the global dry bulk markets with roots going back over 110 years. Thoresen Shipping provides transportation services to customers from all corners of the world, hauling a wide range of dry bulk and minor bulk commodities such as mineral ore, coal, agriculture products, construction materials, and steel products. In the 2Q/2023, revenue was equal to THB 4,188,622,056 and net profit was equal to THB 859,185,091.
- 2. Offshore Services provides subsea services such as Inspection, Repair, and Maintenance (subsea-IRM) work. MML is a flagship company, of which 58.22 percent of its total issued and paid-up capital is owned by TTA. MML is a Thai company listed on the Singapore Stock Exchange (SGX). In the 2Q/2023, revenue was equal to THB 3,617,557,505 and net loss was equal to THB 32,090,547.
- **3. Agrochemical** produces and distributes fertilizer mainly in Vietnam under the "STORK" trademark, registered in Vietnam since 2005 and highly recognized and credited for quality and reliability. This group is represented by PM Thoresen Asia Holdings Public Company Limited. In the 2Q/2023, revenue was equal to THB 1,365,926,627 and net loss was equal to THB 24,430,624.
- **4. Food & Beverage** has 2 brands under management. Pizza Hut, as of 30 June 2023, there were 191 outlets nationwide. Another brand is Taco Bell, the leading worldwide American restaurant franchise serving a variety of Mexican inspired food, as of 30 June 2023, there were 16 outlets nationwide. In the 2Q/2023, revenue was equal to THB 1,000,404,033 and net loss was equal to THB 65,179,206.
- **5. Other Investments** which are not categorized in the above 4 core businesses. Examples of Other Investments are water resource, and logistics including port and warehouse services. In the 2Q/2023, revenue was equal to THB 594,261,536 and net profit was equal to THB 107,236,488.

Business overview of MML

MML provides offshore services focusing on engineering works that requires specially designed ships and equipment such as underwater diving equipment, remotely operated vehicles (ROVs), and expertise which can be divided into the following:

- 1. Inspection, Repair and Maintenance or subsea-IRM consist of underwater exploration, repair, and installation using specially designed ship, remotely operated vehicles (ROVs), and highly skilled divers.

 MML has been working in the business for a long time especially with large customers in the Middle East and expanding to the Asia, the North Sea and the African region.
- 2. Cable Laying which the nature of work will be a complete service, whether it is engineering, cable transport installation from onshore to offshore including repair work on cables that have already been installed. The type of cable installed is mostly cable in electronic system such as cable to transmit information through computer network, etc. In the past 2-3 years, MML has returned to business. This is taken very seriously and has been working mainly for Middle Eastern customers.
- 3. Decommissioning and Transportation & Installation or Decommissioning T&I which is a complete service for installation and dismantling of petroleum production platforms and pipelines in offshore areas. It is a business that MML has begun to focus on expanding more in recent years by focusing mainly on the domestic market to support the needs of large customer groups in the Gulf of Thailand. Meanwhile, it also does international markets in the North Sea and African region.

In addition, all MML vessels are classified by Det Norske Veritas (DNV) and American Bureau of Shipping (ABS), which are the world's leading ship classification organizations stipulating that all ships are subject to regular inspections by a class inspector in addition to regular docking and other scheduled maintenance. Scuba diving meets global standards, especially those set by the International Association of Oil and Gas Producers (OGP).

11. List of Directors, Executives, and Top 10 Major Shareholders

11.1 List of Directors of TTA as of 10 October 2023

Name of Directors	Position	
1. Mr. Prasert Bunsumpun	Chairman of the Board / Non-Executive Director / Chairman of Executive	
	Committee	
2. Mr. Chalermchai Mahagitsiri	Executive Director / President and Chief Executive Officer / Member of	
	Executive Committee / Chairman of Investment Committee	
3. Dr. Jean Paul Thevenin	Non-Executive Director / Member of Executive Committee / Member of	
	Risk Management Committee / Member of Investment Committee /	
	Member of Corporate Governance Committee	
4. Ms. Ausana Mahagitsiri	Executive Director / Deputy Chief Executive Officer / Member o	
	Executive Committee / Member of Nomination and Remuneration	
	Committee / Member of Corporate Governance Committee	
5. Mr. Kamolsut Dabbaransi	Executive Director / Senior Executive Vice President, Head of Food &	
	Beverage / Chairman of Sustainable Development Committee	
6. Mr. Somboonkiat Kasemsuwan	Independent Director / Chairman of Audit Committee	
7. Mr. Santi Bangor	Independent Director / Chairman of Nomination and Remuneration	
	Committee / Chairman of Corporate Governance Committee / Member	
	of Audit Committee	

Name of Directors	Position	
8. Mr. Cherdpong Siriwit	Independent Director / Chairman of Risk Management Committee /	
	Member of Audit Committee	
9. Dr. Chitrapongse Kwangsukstith	Independent Director	
10. Mr. Mohammed Rashed	Independent Director / Member of Nomination and Remuneration	
Ahmed Muftah Alnasri	Committee	
11. Mr. Somchai Chaisuparakul	Non-Executive Director	

Source Information by TTA

11.2 List of Directors of MML as of 10 October 2023

Name of Directors	Position
1. Mr. Prasert Bunsumpun	Non-Executive Chairman
2. Mr. Chalermchai Mahagitsiri	Executive Vice Chairman
3. Mr. Paul Burger Whiley	Executive Director
4. Dr. Jean Paul Thevenin	Non-Executive Director
5. Mr. Tang Kee Fei	Independent Director
6. Mr. Tay Yu-Jin	Independent Director
7. Dr. Jan Jozef Skorupa	Independent Director

Source Information by MML

11.3 List of Executives of MML as of 10 October 2023

Name of Executives	Position
1. Mr. Chalermchai Mahagitsiri	President and Chief Executive Officer
2. Ms. Ausana Mahagitsiri	Deputy Chief Executive Officer
3. Mr. Kamolsut Dabbaransi	Senior Executive Vice President and Head of Food & Beverage
4. Mr. Katarat Suksawang	Executive Vice President, Account and Finance and Group Chief Financial
	Officer
5. Mr. Sigmund Stromme	Executive Vice President, Agro & Logistics
6. Dr. Vincent Siaw	Executive Vice President, Legal & International Projects
7. Mr. Somchai Apinyanukul	Executive Vice President, Group Human Resources

Source Information by TTA

Remark The list of executives above was in accordance with the definition of "executive" in the Notification of The Securities and Exchange Commission.

11.4 List of Executives of MML as of 10 October 2023

Name of Executives	Position
1. Mr. Chalermchai Mahagitsiri	Chief Executive Officer
2. Mr. Paul Burger Whiley	Chief Operating Officer
3. Mr. Phiboon Buakhunngamcharoen	Chief Financial Officer
4. Mr. Pattarapol Wannarat	Deputy Chief Operating Officer

Source Information by MML

11.5 List of Top 10 Major Shareholders of TTA as of 10 October 2023*

No.	Shareholders	Number of Shares	Percentage of Total
			Issued and Paid-up
			Shares
1.	Mr. Chalermchai Mahagitsiri ^{/1, /2}	277,679,159	15.24
2.	Credit Suisse AG, Singapore Branch ^{/1, /2}	150,000,000	8.23
3.	Thai NVDR Company Limited	117,273,023	6.44
4.	Ms. Ausana Mahagitsiri ^{/2}	99,866,937	5.48
5.	Mr. Pipat Tiathawat	90,000,000	4.94
6.	Mr. Prayudh Mahagitsiri ^{/3}	87,531,758	4.80
7.	South East Asia UK (Type C) Nominees Limited	53,680,278	2.95
8.	Mrs. Suvimol Mahagitsiri	41,625,623	2.28
9.	DBS Bank Ltd. AC DBS Nominees-PB Clients ^{/3}	22,620,700	1.24
10.	STATE STREET EUROPE LIMITED	19,478,275	1.07
	Total number of shares held by top 10 major	959,755,753	52.67
	shareholders		
	Other shareholders	862,708,811	47.33
	Total issued and paid-up shares	1,822,464,564	100.00

Source *Information as of TTA's book closing on 10 October 2023

Remark

11.6 List of Major Shareholders of MML as of 10 August 2023

No.	Shareholders	Number of Shares	Percentage of Total
			Issued and Paid-up
			Shares
1.	Thoresen Thai Agencies Public Company Limited	700,000,000	49.53
2.	Raffles Nominees (Pte.) Ltd.	142,846,203	10.11
3.	Soleado Holdings Pte. Ltd. ^{/1}	86,747,393	6.14
4.	Citibank Noms Spore Pte. Ltd.	82,114,361	5.81
5.	DBS Nominees Pte. Ltd.	73,676,547	5.21
6.	Athene Holdings Ltd. ^{/1}	20,398,420	1.44
7.	DBS Vickers Securities (s) Pte. Ltd.	17,199,346	1.22
8.	UOB Kay Hian Pte. Ltd.	12,789,400	0.90
9.	OCBC Securities Private Ltd.	11,065,558	0.78
10.	BNP Paribas Noms Spore Pte. Ltd.	9,566,200	0.68
	Total number of shares held by top 10 major shareholders	1,156,403,428	81.82
	Other shareholders	256,925,429	18.18
	Total issued and paid-up shares	1,413,328,857	100.00

Source Information by MML

Mr. Chalermchai Mahagitsiri indirectly held 150,000,000 shares under a custodian account. The combined shares of Mr. Chalermchai Mahagitsiri both direct and indirect is totaling 427,679,159 shares or 23.47 percent of the total issued and paid-up shares of the Company.

Mr. Chalermchai Mahagitsiri and Ms. Ausana Mahagitsiri, the Company's directors and executives, held 527,546,096 shares or 28.95 percent or the total issued and paid-up shares of the Company. However, the shareholding of the two persons is not a group of persons acting jointly in concert (Concert Party) pursuant to the Notification of the Capital Market Supervisory Board No. 7/2552 re: acting in concert as a result of the nature of a relationship or behavior and requirements under sections 246 and 247.

Mr. Prayudh Mahagitsiri indirectly held 22,620,700 shares under a custodian account. The combined shares of Mr. Prayudh Mahagitsiri both direct and indirect is totaling 110,152,458 shares or 6.04 percent of the total issued and paid-up shares of the Company.

The names of MML's substantial shareholders and a breakdown of their direct and deemed interest as of 10 August 2023

Name	Direct Interest	Deemed Interest	Total
TTA ^{/1}	700,000,000	122,908,013	822,908,013
	(49.53 percent)	(8.69 percent)	(58.22 percent)
SOH	102,509,593 ^{/2}	-	102,509,593
	(7.25 percent)		(7.25 percent)
Mr. Chalermchai Mahagitsiri ^{/3}	150,461,660	822,908,013	973,369,673
	(10.65 percent)	(58.22 percent)	(68.87 percent)
Mr. Prayudh Mahagitsiri	54,536,882	822,908,013	877,444,895
	(3.85 percent)	(58.22 percent)	(62.07 percent)
Ms. Ausana Mahagitsiri	63,588,647	822,908,013	886,496,660
	(4.49 percent)	(58.22 percent)	(62.71 percent)
Mrs. Suvimol Mahagitsiri	-	822,908,013	822,908,013
		(58.22 percent)	(58.22 percent)

Source Information by TTA and MML

Remark

- 71 TTA's deemed interest arises from the shares in MML held by its wholly owned subsidiaries SOH and ATH.
 ATH is the registered holder of 20,398,420 ordinary shares (1.44 percent) in MML.
- ^{/2} 15,762,200 shares of SOH are held by a custodian bank.
- As of 10 October 2023, Mr. Chalermchai Mahagitsiri was the registered holder of 277,679,159 ordinary shares (15.24 percent) in TTA and 150,000,000 ordinary shares (8.23 percent) were also registered under his custodian account in TTA. His associates are Ms. Ausana Mahagitsiri who is a registered holder of 99,866,937 ordinary shares (5.48 percent) in TTA, Mrs. Suvimol Mahagitsiri who is the registered holder of 41,625,623 ordinary shares (2.28 percent) in TTA and Mr. Prayudh Mahagitsiri who is the registered holder 87,531,758 of ordinary shares (4.80 percent) and under his custodian account of 22,620,700 shares (1.24 percent) in TTA. The combined interests of Mr. Chalermchai Mahagitsiri and his three above mentioned associates in TTA are therefore 679,324,177 ordinary shares (37.28 percent).

Accordingly, Mr. Chalermchai Mahagitsiri has a deemed interest in the 700,000,000 shares, 102,509,593 shares and 20,398,420 shares held in aggregate by TTA, SOH and ATH in MML, respectively.

12. Related Party Transactions

Related party transactions between the Company, Subsidiaries, Associates and joint ventures are shown in the notes to the consolidated financial statements. All related party transactions mostly occur in the normal course of business and the pricing is akin to market prices or at an arm's length basis. Such related party transactions have complied with Law, Announcement, Notification and other regulations determined by the regulatory agencies. All transactions must have complied with the principles of good Corporate Governance, Transparency besides reasonable to create the highest benefit for the Company.

Major related party transactions between the Company, its subsidiaries, associates, and joint ventures or a transaction with a Company or persons that may have conflicts of interest are shown as follows:

	2 1 1 6 7	Transac	ction amoun	t (Thousand	d Baht)	Pricing policy and reasonable of transaction
Name of related party / Relationship	Description of Transactions	2020	2021	2022	Six-month 2023	
1. Mermaid Maritime PLC. ("MML") and ZeaQuest Co., Ltd. ("Zeaquest"") Mermaid Maritime PLC. ("MML") is a 58.2% subsidiary held by the Company. Zeaquest is a 50% joint venture held by Mermaid Subsea Services (Thailand) Ltd. ("MSST") whom wholly owned by MML.	ZeaQuest Co., Ltd. entered into rental agreement with MML for office rental of 2 locations. 1) Office at Bangkok: The service fee consists of rental and service fee and charge at 300-600 Baht per sq.m. which is a year-to-year rental agreement. 2) Office at Pinthong Industrial Park (Chonburi): Rental charge and service fee charge at 12,500 USD per month. Zeaquest will renew the agreement every 2 years. MML recognized such transaction as Rental income Receivables from related parties	736 498	6,721	7,514 52	4,500 786	The rental and service fee is a fixed rate per sq.m. which are the same price normally charged to a third party. Such price is similar to market price at the time of contract. The rental and service fee are computed based on area. The fee will be billed and collected on monthly basis. As aforementioned, such transactions were reasonable and create the benefit for the company.

			Transac	ction amoun	t (Thousand	d Baht)	Pricing policy and reasonable of transaction
Nar	me of related party / Relationship	Description of Transactions	2020	2021	2022	Six-month 2023	
		MML lent money to Zeaquest with					The interest rate is set up based on the
		interest rate of 7.0% p.a. Zeaquest used					borrowing cost of MML plus margin. As
		such loan as its working capital.					aforementioned, such transactions were
							reasonable and create the benefit for the
		MML recorded such transaction as short-					company.
		term loans to related parties.	-	-	43,203	52,601	
		MML recorded interest income from such					
		loan as					
		Interest income	-	-	592	1,585	
2.	Mermaid Maritime PLC. ("MML") and PSM	MML entered into office rental agreement					The rental and service fee is a fixed rate per
	Land Co., Ltd.	of 368 sq.m. with PSM Land Co., Ltd.					sq.m. which are the same price normally
		Rental charge and service fee charge at					charged to a third party. Such price is similar to
	Mermaid Maritime PLC. ("MML") is a	410 Baht per sq.m. per month. MML will					market price at the time of contract. The rental
	58.2% subsidiary held by the Company.	renew the agreement every 3 years.					and service fee are computed based on area.
							The fee will be billed and collected on monthly
	Both MML and PSM Land Co., Ltd. have	MML recognized such transaction as rental					basis. As aforementioned, such transactions
	Mr. Chalermchai Mahagitsiri as director	expense.	1,806	1,819	1,811	904	were reasonable and create the benefit for the
	and shareholder.						company.

			Transac	ction amoun	t (Thousand	d Baht)	Pricing policy and reasonable of transaction
N	ame of related party / Relationship	Description of Transactions	2020	2021	2022	Six-month 2023	
3.	Mermaid Subsea Services (Thailand) Ltd. ("MSST") and Gulf Agency Company (Thailand) Ltd. ("GAC") Mermaid Maritime PLC. ("MML") is a 58.2% subsidiary held by the Company. And MML holds 100% stake in MSST. GAC is a 51% associates held by the Company. Both MSST and GAC have Mr. Chalermchai Mahagitsiri as director.	MSST engaged GAC for customs clearance of goods and transportation. MSST recognized such transaction as Cost of providing services Trade payables	871 72	2,003 1,402	28,918 14,933	1,709 9,655	The service fees were determined based on the price normally charged to a third party. As aforementioned, such transactions were reasonable and create the benefit for the company.
4.	Mermaid Subsea Services (Thailand) Ltd. ("MSST") and ZeaQuest Co.,Ltd ("Zeaquest") Mermaid Maritime PLC. ("MML") is a 58.2% subsidiary held by the Company. And MML holds 100% stake in MSST. Zeaquest is a 50% joint venture held by Mermaid Subsea Services (Thailand) Ltd.	MSST provided accounting, legal, other back-office services and charter hire service to ZeaQuest Co., Ltd. MSST recorded such transaction as Offshore service income Management fee income Receivables from related parties	1,323	165 7,675	92,059 5,869 4,498	56,573 616 9,703	The service fees were determined based on the price normally charged to a third party. As aforementioned, such transactions were reasonable and create the benefit for the company.

			Transa	ction amoun	t (Thousand	d Baht)	Pricing policy and reasonable of transaction
Na	ame of related party / Relationship	Description of Transactions	2020	2021	2022	Six-month 2023	
	("MSST") whom wholly owned by MML.						
		MSST paid to ZeaQuest Co., Ltd. for					
		subcontractor cost, charter hire,					
		mobilization cost, recharged cost and					
		office supply.					
		MSST recorded such transaction as					
		Cost of service	-	66,992	223,513	-	
		Trade payables	-	14,277	307	-	
5.	Mermaid Subsea Services (Thailand) Ltd.	MSST sold support vessel ("Millennium					The selling price is approximately at market
	("MSST") and Millennium 3 Ship	3") to M3JV at a market price.					price. As aforementioned, such transactions
	Management And Operations DMCCO						were reasonable and create the benefit for the
	("M3JV").	Due to M3JV not yet paying the MSST, the	-	534,718	552,998	569,429	company.
		entry is recorded as a debt from related					
	Mermaid Maritime PLC. ("MML") is a	business operations. It is anticipated to be					
	58.2% subsidiary held by the Company.	converted into an investment within the					
	And MML holds 100% stake in MSST. And	year 2023.					
	MSST holds 100% stake in Mermaid						
	Subsea Oil and Gas Services DMCEST						
	("MSOGS") which holds 50% stake in						
	M3JV.						

	Description of Transactions	Transa	ction amoun	t (Thousand	d Baht)	Pricing policy and reasonable of transaction
Name of related party / Relationship		2020	2021	2022	Six-month 2023	
6. Mermaid Subsea Services (International) Ltd. ("MSSI") and Zamil Mermaid Offshore Services Company (LLC) ("ZMOS")	ZMOS engaged MSSI for offshore services to Saudi Aramco. MSSI recognized such transaction as					The service fees were determined based on the price normally charged to a third party. As aforementioned, such transactions were reasonable and create the benefit for the
Mermaid Maritime PLC. ("MML") is a 58.2% subsidiary held by the Company. And MML holds 100% and 40% stake in MSSI and ZMOS, respectively.	Service incomeTrade receivables	1,772,666 322,859	1,871,250 337,962	2,227,383 591,692	1,305,949 709,986	company.
7. Mermaid Subsea Services (International) Ltd. ("MSSI") and ZeaQuest Co.,Ltd ("Zeaquest") Mermaid Maritime PLC. ("MML") is a 58.2% subsidiary held by the Company. And MML is an ultimate parent of MSSI. Zeaquest is a 50% joint venture held by Mermaid Subsea Services (Thailand) Ltd. ("MSST") whom wholly owned by MML.	MSSI sold Remotely Operated Vehicle ("ROV") to ZeaQuest at a market price. MSSI recorded such transaction as Other income Receivables from related parties	1 1	6,316 1,428	-	-	The selling price is approximately at market price. As aforementioned, such transactions were reasonable and create the benefit for the company.

			Transac	ction amoun	t (Thousand	d Baht)	Pricing policy and reasonable of transaction
Na	ame of related party / Relationship	Description of Transactions	2020	2021	2022	Six-month 2023	
8.	Baconco Co., Ltd. ("Baconco") and Thoresen (Indochina) S.A. ("TI") The Company holds a 68.5% stake in PM Thoresen Asia Holdings PLC. ("PMTA"), a subsidiary of the Company. And PMTA wholly holds Baconco. TI is a 50.0% joint venture held by the Company.	Baconco received maritime transportation services from TI. Baconco recognized such transaction as transportation expense.	77,501	59,106	108,471	14,167	The service fees were determined based on the price normally charge to a third party which based on quantity and distance of shipment. As aforementioned, such transactions were reasonable and create the benefit for the company.
	PMTA and TI have two common directors being: • Mr. Chalermchai Mahagitsiri • Mr. Sigmund Stromme	Trade payables	2,571	-	48,337	11,710	Price and trading conditions are in line with those which TI charged to other customers.
9.	Baconco Co., Ltd. ("Baconco") and Thoresen-Vinama Co., Ltd. ("TVA") The Company holds a 68.5% stake in PM Thoresen Asia Holdings PLC. ("PMTA"), a subsidiary of the Company. And PMTA wholly holds Baconco. Thoresen (Indochina) S.A. ("TI") is a 50% joint venture held by the Company and TI holds 49% in TVA.	Baconco rent out a factory area to TVA at space of 76,646 sq.m. This contact will automatically renew every 5 years. Baconco recognized such transaction as Rental income Trade receivables	46,278 2,975	59,872 7,373	95,331 11,333	51,443 17,864	The rental and service fee is a fixed rate per sq.m. which are the same price normally charged to a third party. The rental and service fee are computed based on area. Such price is similar to Vietnamese's current market price. The fee will be billed and collected on monthly basis. As aforementioned, such transactions were reasonable and create the benefit for the company.

	Description of Transactions	Transac	ction amoun	t (Thousand	d Baht)	Pricing policy and reasonable of transaction
Name of related party / Relationship		2020	2021	2022	Six-month 2023	
PMTA and TVA have a common director s	Baconco received maritime transportation					The service fees were determined based on the
being Mr. Sigmund Stromme	services from TVA.					price normally charge to a third party which
						based on quantity and distance of shipment.
	Baconco recognized such transaction as					Price and trading conditions are in line with
	Transportation expense	41,708	67,870	77,449	15,360	those which TVA charged to other customers. As
	Trade payables	4,616	778	10,662	2,466	aforementioned, such transactions were
						reasonable and create the benefit for the
						company.
10. Baconco Co., Ltd. ("Baconco") and Thoresen-Vinama Logistic Co., Ltd. ("TVL") The Company holds a 68.5% stake in PM Thoresen Asia Holdings PLC. ("PMTA"), a subsidiary of the Company. And PMTA wholly holds Baconco. Thoresen (Indochina) S.A. ("TI") is a 50% joint venture held by the Company and TI holds 49% in TVA and TVA wholly holds TVL. PMTA and TVL have a common directors being Mr. Sigmund Stromme	Baconco received maritime transportation services from TVL. Baconco recognized such transaction as • Transportation expense • Trade payables	31,504 3,034	38,360 4,218	34,149 6,076	10,450 6,927	The service fees were determined based on the price normally charge to a third party which based on quantity and distance of shipment. Price and trading conditions are in line with those which TVL charged to other customers. As aforementioned, such transactions were reasonable and create the benefit for the company.

		Transac	ction amoun	it (Thousand	d Baht)	Pricing policy and reasonable of transaction
Name of related party / Relationship	Description of Transactions	2020	2021	2022	Six-month 2023	
11. Baconco Co., Ltd. ("Baconco") and Baria Serece ("Baria") The Company holds a 68.5% stake in PM Thoresen Asia Holdings PLC. ("PMTA"), a subsidiary of the Company. And PMTA wholly holds Baconco. The Company wholly holds Soleado Holdings Pte. Ltd. ("Soleado") and Soleado holds a 28% stake in Baria.	Baconco received maritime transportation services from Baria. Baconco recognized such transaction as transportation expense. Baconco received services from Baria. Baconco recognized such transaction as • Administrative expense • Trade payables	20,930 20,930 4,341 1,157	2021 16,281 3,525 1,638	19,187 - 2,469		The service fees were determined based on the price normally charge to a third party which based on quantity and distance of shipment. As aforementioned, such transactions were reasonable and create the benefit for the company.
e Mr. Chalermchai Mahagitsiri Mr. Sigmund Stromme						

		Transa	ction amoun	t (Thousand	d Baht)	Pricing policy and reasonable of transaction
Name of related party / Relationship	Description of Transactions	2020	2021	2022	Six-month 2023	
12. Thoresen Thai Agencies Plc. ("TTA") and Mermaid Maritime Plc. ("MML") TTA holds a 58.2% stake in MML. TTA and MML have three common directors being: • Mr. Chalermchai Mahagitsiri • Mr. Prasert Bunsumpun • Dr. Jean Paul Thevenin And Mr. Chalermchai Mahagitsiri holds shares in both TTA and MML.	TTA entered into an agreement with MML to lease office space in Bangkok of 417 square meters. This agreement was expired in October 2020. Service fees under the contract consist of rental and service fees. TTA recorded such transaction as rental and facilities income. TTA provided IT service to MML. TTA recorded such transaction as IT support income. TTA provided support service charge to MML. TTA recorded such transaction as other income.	1,780	72	72		The rental and service fee is a fixed rate per sq.m. which are the same price normally charged to a third party. Such price is similar to market price at the time of contract. The rental and service fee are computed based on area. The fee will be billed and collected on monthly basis. As aforementioned, such transactions were reasonable and create the benefit for the company. Same price as normally charged to a third party. The fee will be billed and collected on monthly basis. As aforementioned, such transactions were reasonable and create the benefit for the company.

		Transac	ction amoun	t (Thousand	d Baht)	Pricing policy and reasonable of transaction
Name of related party / Relationship	Description of Transactions	2020	2021	2022	Six-month 2023	
	Referring to the loan agreement TTA lent					The transaction approved by the Board of
	money to MML with interest rate of 7%					Directors. The interest rate is set up based on
	p.a. MML intends to use such loan as its					the borrowing cost of TTA plus margin. As
	working capital.					aforementioned, such transactions were
	- Dated 1 December 2021, TTA lent					reasonable and create the benefit for the
	money to MML of USD 5.0 million					company.
	- Date 17 March 2022, TTA lent money to					
	MML of USD 4.0 million					
	- Date 7 February 2023, TTA lent money					
	to MML of USD 7.5 million					
	- Date 28 April 2023, TTA lent money to					
	MML of USD 12.5 million					
	TTA recorded such transactions as long-					
	term loans to related parties.	-	169,462	309,522	999,516	
	TTA recorded interest income from such					
	loan as					
	Interest income	-	291	12,867	19,724	
	Accrued interest income.	-	291	-	-	
	Receivables from related party					Same price as normally charged to a third party.
	The majority comes from accrued interest					· · · · · · · · · · · · · · · · · · ·
	from long-term loans provided to related					
	businesses.	-	153	4,370	20,590	
	Payables to related party.	101	-	-	-	

		Transac	Transaction amount (Thousand Baht)			Pricing policy and reasonable of transaction
Name of related party / Relationship	Description of Transactions	2020	2021	2022	Six-month 2023	
13. Thoresen Thai Agencies Plc. ("TTA") and	Referring to guarantee agreement dated					The transaction approved by the Board of
Mermaid Subsea Services (Thailand) Ltd.	16 September 2021, TTA shall be a					Directors. The guarantee fee is set up at the
("MSST")	guarantor to MSST under the loan facility					same rate that a financial institution normally
	from a financial institution that the					charge to its client. As aforementioned, such
TTA holds a 58.2% stake in Mermaid	maximum principal amount not exceeding					transactions were reasonable and create the
Maritime Plc. ("MML") and MML holds	Baht 100.0 million or equivalent amount.					benefit for the company.
100% stake in MSST.	TTA charges 0.5% p.a. to MSST as					
	guarantee fee.					
TTA and MSST have two common						
directors being:	TTA recorded such transaction as other					
 Mr. Chalermchai Mahagitsiri 	income.	-	147	476	207	
• Dr. Jean Paul Thevenin						
14. Thoresen Thai Agencies Plc. ("TTA") and	TTA leased office space of 182.25 sq.m. to					The rental and service fee is a fixed rate per
PM Thoresen Asia Holdings Plc. ("PMTA")	PMTA which is a year-to-year rental					sq.m. which are the same price normally
	agreement.					charged to a third party. Such price is similar to
TTA holds a 68.5% stake in-PMTA.						market price at the time of contract. The rental
	TTA recorded such transaction as rental					and service fee are computed based on area.
TTA and PMTA have two common	and facilities income.	984	984	984	492	The fee will be billed and collected on monthly
directors being:						basis. As aforementioned, such transactions
 Mr. Chalermchai Mahagitsiri 						were reasonable and create the benefit for the
• Dr. Jean Paul Thevenin						company.
	TTA provided IT service to PMTA.					Same price as normally charged to a third party.
And Mr. Chalermchai Mahagitsiri holds						The fee will be billed and collected on monthly
shares in both TTA and PMTA.	TTA recorded such transaction as IT					basis. As aforementioned, such transactions
	support income.	66	66	66	33	were reasonable and create the benefit for the

		Transac	ction amoun	t (Thousand	d Baht)	Pricing policy and reasonable of transaction
Name of related party / Relationship	Description of Transactions	2020	2021	2022	Six-month 2023	
	TTA provided accounting service and					company.
	other services to PMTA	212	185	513	180	
	TTA receive dividend from PMTA.					The transaction approved by PMTA's Annual
						General Meeting. As aforementioned, such
	TTA recorded such transaction as dividend					transactions were reasonable and create the
	income.	34,669	48,537	34,669	20,802	benefit for the company.
	Due to above mentioned service					Price and condition are in line with market.
	providing, the uncollectible balance is					
	recorded as receivables from related					
	parties.	321	319	416	478	
15. Thoresen Thai Agencies Plc. ("TTA") and	TTA leased office space to PHC for office					The rental and service fee is a fixed rate per
PH Capital Co., Ltd ("PHC")	rental of 4 locations.					sq.m. which are the same price normally
	1. TTA leased office space of 44 sq.m. to					charged to a third party. Such price is similar to
PHC has stakeholder from TTA and PM	PHC.					market price at the time of contract. The rental
Capital Co., Ltd. ("PMC") which hold 70%	2. TTA leased office space of 34 sq.m. to					and service fee are computed based on area.
and 30% respectively.	PHC.					The fee will be billed and collected on monthly
	3. TTA leased office space of 30 sq.m. to					basis. As aforementioned, such transactions
TTA and PHC have two common	PHC.					were reasonable and create the benefit for the
directors being:	4. TTA leased office space of 729 sq.m. to					company.
• Ms. Ausana Mahagitsiri	PHC.					
Mr. Kamolsut Dabbaransi	TTA recorded such transaction as rental					
	and facilities income.	1,781	1,759	4,099	2,049	
And Ms. Ausana Mahagitsiri holds shares	TTA provided IT service to PHC.					Same price as normally charged to a third party.
and being director in both TTA and PMC.						The fee will be billed and collected on monthly
	TTA recorded PHC as IT support income.	130	140	300	150	basis. As aforementioned, such transactions

		Transac	ction amoun	t (Thousand	d Baht)	Pricing policy and reasonable of transaction
Name of related party / Relationship	Description of Transactions	2020	2021	2022	Six-month 2023	
	Receivables from related parties	-	-	1,574	376	were reasonable and create the benefit for the
	Payables from related parties	2,187	2,189	-	11	company.
16. Thoresen Thai Agencies Plc. ("TTA") and	TTA leased office space of 120 sq.m. to					The rental and service fee is a fixed rate per
Siam Taco Co., Ltd ("STC")	STC which is a year-to-year rental					sq.m. which are the same price normally
	agreement.					charged to a third party. Such price is similar to
STC has stakeholder from TTA and CM						market price at the time of contract. The rental
Corporate Co., Ltd. ("CMC") which hold	TTA recorded such transaction as rental					and service fee are computed based on area.
70% and 30% respectively.	and facilities income.	529	648	648	324	The fee will be billed and collected on monthly
	TTA provided service for room and					basis. As aforementioned, such transactions
TTA and STC have two common	utilization to STC.					were reasonable and create the benefit for the
directors being:						company.
Mr. Chalermchai Mahagitsiri	TTA recorded such transaction as admin					
Mr. Kamolsut Dabbaransi	and facilities income.	43	5	-	-	
	TTA provided IT service to STC.					Same price as normally charged to a third party.
And Mr. Chalermchai Mahagitsiri holds						The fee will be billed and collected on monthly
shares and being director in both TTA	TTA recorded such transaction as IT					basis. As aforementioned, such transactions
and CMC.	support income.	360	360	360	240	were reasonable and create the benefit for the
	TTA purchased food and beverages for					company.
	STC's meeting.					
	TTA recorded such transaction as admin					
	and facilities income.	262	9	11	-	
	TTA shared the software IT expense with					
	STC.					

		Transac	ction amoun	t (Thousand	d Baht)	Pricing policy and reasonable of transaction
Name of related party / Relationship	Description of Transactions	2020	2021	2022	Six-month 2023	
	TTA recorded such transaction as IT					
	expenses.	-	348	-	-	
	TTA provided guarantee fee to STC.					
	Agreement period is 6 years.					
	TTA recorded such transaction as other					
	income.	-	-	73	46	
	Receivables from related parties	-	-	88	143	
17. Thoresen Thai Agencies Plc. ("TTA") and	TTA leased office space of 166 sq.m. to					The rental and service fee is a fixed rate per
PMT Property Co., Ltd ("PMTP")	PMTP which is a year-to-year rental					sq.m. which are the same price normally
	agreement.					charged to a third party. Such price is similar to
PMTP has stakeholder from TTA,						market price at the time of contract. The rental
Kanden Realty & Development Co., Ltd.	TTA recorded such transaction as rental					and service fee are computed based on area.
("KRD") and Toray Construction Co., Ltd.	and facilities income.	766	896	896	448	The fee will be billed and collected on monthly
which hold 60%, 30% and 10%,						basis. As aforementioned, such transactions
respectively.						were reasonable and create the benefit for the
						company.
TTA and PMTP have two common	TTA provided IT service to PMTP.					Same price as normally charged to a third party.
directors being:						The fee will be billed and collected on monthly
Mr. Chalermchai Mahagitsiri	TTA recorded such transaction as IT					basis. As aforementioned, such transactions
• Ms. Ausana Mahagitsiri	support income.	360	360	390	210	were reasonable and create the benefit for the
	TTA provided accounting, HR and admin					company.
	service to PMTP.					
	TTA recorded such transaction as admin					
	and facilities income.	960	960	960	480	

		Transac	ction amoun	it (Thousand	d Baht)	Pricing policy and reasonable of transaction
Name of related party / Relationship	Description of Transactions	2020	2021	2022	Six-month 2023	
	TTA provided consultant service to PMTP.					
	Agreement period is 1 year.					
	TTA recorded such transaction as admin					
	and facilities income.	-	1,267	210	-	
	TTA lent money to PMTP with interest					The transaction approved by the Board of
	rate of 7% p.a. PMTP used such loan as its					Directors. The interest rate is set up based on
	working capital.					the borrowing cost of TTA plus margin. As
						aforementioned, such transactions were
	TTA recorded such transaction as short-					reasonable and create the benefit for the
	term loans to related parties.	1,139,631	1,163,631	1,235,631	1,235,631	company.
	TTA recorded interest income from such					
	loan as interest income.	78,147	80,336	85,679	42,892	
	Receivables from related parties	112,824	193,286	278,836	321,801	
18. Thoresen Thai Agencies Plc. ("TTA") and	TTA lent money to AIM with interest rate					The transaction approved by the Board of
Asia Infrastructure Management (Thailand)	of 7% p.a. AIM used such loan as its					Directors. The interest rate is set up based on
Co., Ltd. ("AIM")	working capital.					the borrowing cost of TTA plus margin. As
						Aforementioned, such transactions were
TTA holds stake in AIM as follows.	TTA recorded such transaction as short-					reasonable and create the benefit for the
June 2023 90.3%	term loans to related parties.	180,000	171,800	171,800	171,800	company.
December 2022 89.4%						
December 2021 83.8%	TTA recorded interest income from					
December 2020 80.5%	such loan as					
	Interest income	3,124	11,234	15,248	5,964	

		Transac	ction amoun	t (Thousand	d Baht)	Pricing policy and reasonable of transaction
Name of related party / Relationship	Description of Transactions	2020	2020 2021 2022	Six-month 2023		
TTA and AIM have two common	Receivables from related parties	7,713	6,072	21,926	29,083	
directors being:	Accrued interest income	359	1,295	1,291	1,280	
 Mr. Chalermchai Mahagitsiri 	TTA provided consultant service to AIM.					Same price as normally charged to a third party.
 Dr. Jean Paul Thevenin 	Agreement period is 1 year.					As aforementioned, such transactions were
						reasonable and create the benefit for the
	TTA recorded such transaction as admin					company.
	and facilities income.	-	-	6,750	3,252	
19. Thoresen Thai Agencies Plc. ("TTA") and	TTA purchased goods as gifts for new year					Same price as normally charged to a third party.
PH Macaron (Thailand) Co., Ltd.	from PH Macaron Co., Ltd.					As aforementioned, such transactions were
						reasonable and create the benefit for the
TTA and PH Macaron Co., Ltd. have two	TTA recorded such transaction as gift and					company.
common directors being:	new year gift.	-	169	114	2	
• Mr. Chalermchai Mahagitsiri						
• Ms. Ausana Mahagitsiri.						
20. Thoresen Thai Agencies Plc. ("TTA") and	TTA rent space on Ground Floor of 120					The rental and service fee is a fixed rate per
Four One One Entertainment Co., Ltd.	sq.m. from Four One One Entertainment					sq.m. which are the same price normally
	Co., Ltd. at Baht 850 per sq.m. The					charged to a third party. Such price is similar to
TTA and Four One One Entertainment	agreement had expired and not renewed					market price at the time of contract. The rental
Co., Ltd. have two common directors	since 14 February 2021					and service fee are computed based on area.
being:						The fee will be billed and collected on monthly
• Mr. Chalermchai Mahagitsiri	TTA recorded such transaction as rental-					basis. As aforementioned, such transactions
• Ms. Ausana Mahagitsiri.	office expenses and utilities expenses.	1,262	155	-	-	were reasonable and create the benefit for the
						company.

		Transac	ction amoun	t (Thousan	d Baht)	Pricing policy and reasonable of transaction
Name of related party / Relationship	Description of Transactions	2020	2021	2022	Six-month 2023	
21. Thoresen Thai Agencies Plc. ("TTA") and	TTA leased office space to Four One One					The rental and service fee is a fixed rate per
Four One One Ecommerce Co., Ltd.	Ecommerce Co., Ltd. The agreement had					sq.m. which are the same price normally
	expired and not renewed since 2021					charged to a third party. Such price is similar to
TTA and Four One One Ecommerce Co.,						market price at the time of contract. The rental
Ltd. have three common directors being:	TTA recorded such transaction as rental					and service fee are computed based on area.
Mr. Chalermchai Mahagitsiri	and facilities income.	486	365	-	-	The fee will be billed and collected on monthly
• Ms. Ausana Mahagitsiri						basis. As aforementioned, such transactions
Mr. Kamolsut Dabbaransi.						were reasonable and create the benefit for the
						company.
22. Thoresen Thai Agencies Plc. ("TTA") and	TTA purchased goods as gifts for new year					Same price as normally charged to a third party.
Natural Bev. Co., Ltd.	from Natural Bev. Co., Ltd.					As aforementioned, such transactions were
						reasonable and create the benefit for the
TTA and Natural Bev. Co., Ltd. have two	TTA recorded such transaction as gift and					company.
common directors being:	new year gift.	280	1,015	749	6	
Mr. Chalermchai Mahagitsiri						
Ms. Ausana Mahagitsiri.						
23. Thoresen Thai Agencies Plc. ("TTA") and	TTA sponsor advertisement for Charity					Same price as normally charged to a third party.
Four One One Production Co., Ltd.	Concert Festival provided in 2023.					As aforementioned, such transactions were
						reasonable and create the benefit for the
TTA and Four One One Production Co.,	TTA recorded such transaction as sponsor.	-	-	-	1,070	company.
Ltd. have two common directors being:						
Mr. Chalermchai Mahagitsiri						
Ms. Ausana Mahagitsiri						
-						

		Transac	ction amoun	t (Thousand	d Baht)	Pricing policy and reasonable of transaction
Name of related party / Relationship	Description of Transactions	2020	2021	2022	Six-month 2023	
24. Thoresen Thai Agencies Plc. ("TTA") and	TTA has leased an office building of 361					The rental and service fee is a fixed rate per
PSM Land Co., Ltd	square meters from PSM Land Co., Ltd. at					sq.m. which are the same price normally
	the rental and service fees of 300 baht					charged to a third party. Such price is similar to
TTA and PSM Land Co., Ltd. have two	per square meter and 110 baht per					market price at the time of contract. The rental
common directors being:	square meter, respectively. The contract					and service fee are computed based on area.
Mr. Chalermchai Mahagitsiri	starts from					The fee will be billed and collected on monthly
• Ms. Ausana Mahagitsiri	January 1, 2019 to December 31, 2021					basis. As aforementioned, such transactions
	with the extension of the contract for					were reasonable and create the benefit for the
	another 3 years. The rental and service					company.
	fees charged under the contract are					
	108,300 baht and 39,710 per month,					
	respectively.					
	TTA recorded such transaction as office rental expenses.	1,697	1,776	1,787	905	
25. Soleado Holdings Pte. Ltd. ("SOH") and	SOH lent money to TVT with interest rate					The interest rate is set up based on the
Thoresen Vinama Tug Joint Stock	of 3.5% p.a. TVT used such loan as its					borrowing cost of SOH plus margin. As
Company ("TVT")	working capital.					aforementioned, such transactions were
	SOH recorded such transaction as short-					reasonable and create the benefit for the
TVT is held by Thoresen Vinama Logistics	term loans to related party.	12,408	11,801	9,266	6,516	company.
Co., Ltd. ("TVL") and SOH at 51.0% and						
34.0%, respectively.	SOH recorded interest income from such					
	loan as					
	Interest income	151	431	381	158	
	Accrued interest income.	147	223	175	7	

		Transac	ction amoun	t (Thousand	d Baht)	Pricing policy and reasonable of transaction
Name of related party / Relationship	Description of Transactions	2020	2021	2022	Six-month 2023	
26. Soleado Holdings Pte. Ltd. ("SOH") and	SOH lent money to Petrolift Inc. with					The interest rate is set up based on the
Petrolift Inc.	interest rate of 7.0% p.a. Petrolift Inc.					borrowing cost of SOH plus margin. As
	used such loan as its working capital.					aforementioned, such transactions were
TTA holds a 100.0% stake in SOH and						reasonable and create the benefit for the
SOH holds a 40.0% stake in Petrolift Inc.	SOH recorded such transaction as short-					company.
	term loans to related parties.	-	-	115,496	-	
	SOH recorded interest income from such					
	loan as					
	Interest income	-	-	3,106	2,874	
	Accrued interest income.	-	-	898	-	
27. V Ventures Technologies Co., Ltd.	WT lent money to Praneat with interest					The interest rate is set up based on the
("VVT") (formerly "Asia Coating Services	rate of 8% p.a. Praneat used such loan as					borrowing cost of VVT plus margin. As
Ltd.") and Praneat Co., Ltd. ("Praneat")	its working capital.					aforementioned, such transactions were
						reasonable and create the benefit for the
TTA holds a 99.99% stake in VVT and	WT recorded such transaction as short-					company.
VVT holds a 50.0% stake in Praneat.	term loans to related parties.	-	7,000	-	-	
TTA and VVT have three common	WT recorded interest income from such					
directors being:	loan as					
● Mr. Chalermchai Mahagitsiri	Interest income	-	12	219	219	
● Ms. Ausana Mahagitsiri	Accrued interest income.	-	12	-	-	
● Mr. Kamolsut Dabbaransi.						

	2 6	Transac	ction amoun	t (Thousand	d Baht)	Pricing policy and reasonable of transaction
Name of related party / Relationship	Description of Transactions	2020	2021	2022	Six-month 2023	
28. V Ventures Technologies Co., Ltd.	VVT lent money to KKV with interest rate					The interest rate is set up based on the
("VVT") (formerly "Asia Coating Services	of 2% p.a. KKV used such loan as its					borrowing cost of VVT plus margin. As
Ltd.") and KK Venture Co., Ltd. ("KKV")	working capital.					aforementioned, such transactions were
						reasonable and create the benefit for the
TTA holds a 99.99% stake in VVT and	WT recorded such transaction as short-					company.
VVT holds a 50.0% stake in KKV.	term loans to related parties.	-	-	31,668	36,468	
	WT recorded interest income from such					
	loan as interest income	-	-	557	339	

13. 4-year Comparative Financial Summary

13.1 TTA and MML' 4-year Comparative Financial Summary

Thoresen Thai Agencies Public Company Limited and its Subsidiaries

Statement of financial position

	At 31 Decemb	per 2020	At 31 Decemb	er 2021	At 31 Decemb	er 2022	At 30 June	2023
Assets	Thousand Baht	%	Thousand Baht	%	Thousand Baht	%	Thousand Baht	%
Current assets								
Cash and cash equivalents	4,477,176	14.43	8,273,581	21.24	8,430,312	20.27	9,821,882	21.98
Other current financial assets	3,223,409	10.39	3,209,354	8.24	1,629,879	3.92	1,554,056	3.48
Trade receivables	1,845,393	5.95	3,201,819	8.22	3,610,909	8.68	4,126,690	9.24
Other current receivables	194,363	0.63	406,207	1.04	392,349	0.94	417,071	0.93
Receivables from related parties	123,574	0.40	731,755	1.88	284,299	0.68	337,412	0.76
Short-term loans to other company	84,104	0.27	-	=	91,622	0.22	22,008	0.05
Short-term loans to related parties	1,152,039	3.71	1,182,431	3.04	1,403,596	3.37	1,294,748	2.90
Inventories, vessels supplies and spare parts	965,791	3.11	1,431,082	3.67	1,804,976	4.34	1,413,445	3.16
Current portion of lease receivables	=	=	-	=	2,914	0.01	5,412	0.01
Other current assets	257,655	0.83	325,826	0.84	372,086	0.90	428,803	0.96
Total current assets	12,323,504	39.72	18,762,055	48.17	18,022,942	43.33	19,421,527	43.47
Other non-current financial asset	213,416	0.69	284,814	0.73	721,179	1.73	652,412	1.46
Investment in associates and joint ventures	2,841,519	9.16	3,153,366	8.10	2,712,196	6.52	2,612,444	5.85
Long-term loan to related parties	-	-	36,168	0.09	31,668	0.08	=	-
Lease receivables	-	-	-	-	55,168	0.13	94,707	0.21
Investment properties	196,616	0.63	186,575	0.48	175,332	0.42	169,898	0.38

Thoresen Thai Agencies Public Company Limited and its Subsidiaries Statement of financial position (Continued)

	At 31 Decemb	per 2020	At 31 Decemb	er 2021	At 31 Decemb	er 2022	At 30 June	e 2023
Assets (continued)	Thousand Baht	%	Thousand Baht	%	Thousand Baht	%	Thousand Baht	%
Land	504,863	1.63	506,858	1.30	507,532	1.22		
Buildings	1,631,637	5.26	1,731,737	4.45	1,843,346	4.43		
Building improvements	594,001	1.91	638,995	1.64	729,674	1.75		
Ocean vessels	26,774,402	86.29	29,024,381	74.52	30,065,567	72.29		
Furniture, fixtures and equipment	4,242,730	13.67	4,692,269	12.05	4,961,060	11.93		
Dry-docking	1,323,938	4.27	1,513,858	3.89	1,580,383	3.80		
Motor vehicles	168,615	0.54	184,877	0.47	190,404	0.46		
Motor launches	95,332	0.31	106,068	0.27	109,996	0.26		
Barge	137,720	0.44	137,941	0.35	138,116	0.33		
Cryptocurrencies mining equipment	-	-	-	-	101,832	0.24		
Construction in progress	70,327	0.23	74,654	0.19	112,591	0.27		
Less : Accumulated depreciation	(13,986,561)	(45.08)	(15,881,381)	(40.78)	(17,871,940)	(42.97)		
Less : Impairment	(7,419,981)	(23.91)	(7,435,559)	(19.09)	(7,117,283)	(17.11)		
Net property, plant, and equipment	14,137,023	45.56	15,294,698	39.27	15,351,278	36.91	16,339,980 ^{/1}	36.57
Digital assets	-	-	66,840	0.17	1,521,273	3.66	2,407,110	5.39
Right-of-use assets	316,517	1.02	246,959	0.63	1,271,097	3.06	1,279,255	2.86
Goodwill	2,630	0.01	3,203	0.01	6,071	0.01	6,357	0.01
Intangible assets other than goodwill	243,206	0.78	217,780	0.56	229,480	0.55	249,857	0.56
Deferred tax assets	221,780	0.71	193,554	0.50	300,565	0.72	306,046	0.69
Other non-current assets	533,022	1.72	501,069	1.29	1,194,428	2.87	1,137,842	2.55
Total assets	31,029,233	100.00	38,947,081	100.00	41,592,677	100.00	44,677,435	100.00

Remark ^{/1} Not separated by items for 30 June 2023

Thoresen Thai Agencies Public Company Limited and its Subsidiaries Statement of financial position (Continued)

	At 31 Decemb	per 2020	At 31 Decemb	er 2021	At 31 Decemb	er 2022	At 30 June	2023
Liabilities and equity	Thousand Baht	%	Thousand Baht	%	Thousand Baht	%	Thousand Baht	%
Current liabilities								
Bank overdrafts and short-term borrowings	277,563	0.89	348,164	0.89	733,521	1.76	535,283	1.20
Trade payables	700,505	2.26	1,426,825	3.66	1,704,663	4.10	1,727,442	3.87
Other current payables	269,934	0.87	212,599	0.55	302,713	0.73	438,452	0.98
Payables to related parties	11,245	0.04	27,263	0.07	91,590	0.22	42,977	0.10
Advances from customers	106,336	0.34	222,582	0.57	212,518	0.51	136,736	0.30
Current portion of long-term borrowings and								
lease liabilities	1,370,314	4.42	1,222,998	3.14	1,580,525	3.80	1,921,082	4.30
Current portion of debentures	1,804,280	5.81	1,499,818	3.85	2,209,298	5.31	1,498,010	3.35
Current income tax payable	29,543	0.10	54,201	0.14	94,028	0.23	65,879	0.15
Accrued expenses	732,759	2.36	1,440,970	3.70	1,233,158	2.96	1,133,384	2.54
Other current financial liabilities	57,526	0.19	22,938	0.06	11,455	0.03	19,535	0.04
Other current liabilities	122,510	0.39	140,364	0.36	279,716	0.67	322,071	0.72
Total current liabilities	5,482,515	17.67	6,618,722	16.99	8,453,185	20.32	7,840,851	17.55
Long-term borrowings and lease liabilities	3,876,911	12.49	3,461,729	8.89	3,107,395	7.48	2,259,079	5.06
Debentures	2,201,192	7.09	4,172,379	10.71	1,982,500	4.77	5,723,892	12.81
Deferred tax liabilities	29,856	0.10	28,690	0.07	26,728	0.06	25,794	0.06
Non-current provisions for employee benefits	200,886	0.65	217,546	0.56	247,030	0.59	258,209	0.58
Other non-current liabilities	46,454	0.15	47,744	0.13	49,786	0.12	46,800	0.10
Total liabilities	11,837,814	38.15	14,546,810	37.35	13,866,624	33.34	16,154,625	36.16

Thoresen Thai Agencies Public Company Limited and its Subsidiaries Statement of financial position (Continued)

	At 31 Deceml		At 31 Decemb		At 31 Decemb	er 2022	At 30 June	2023
Liabilities and equity (continued)	Thousand Baht	%	Thousand Baht	%	Thousand Baht	%	Thousand Baht	%
Non-controlling interests	3,038,234	9.79	3,134,610	8.05	3,191,811	7.67	3,207,550	7.18
Equity								
Authorized share capital	1,998,447		1,998,447		1,998,447		1,998,447	
Issued and paid-up share capital								
Ordinary shares	1,822,465	5.87	1,822,465	4.68	1,822,465	4.38	1,822,465	4.08
Share premium on ordinary shares	16,060,017	51.76	16,060,017	41.24	16,060,017	38.61	16,060,017	35.95
Changes in ownership interests in subsidiaries	2,662,228	8.58	2,655,282	6.82	2,631,654	6.33	2,629,141	5.88
Translation reserve	(2,310,512)	(7.45)	(908,229)	(2.33)	(311,614)	(0.75)	171,200	0.38
Fair value reserve	(507,377)	(1.64)	(615,725)	(1.58)	(786,853)	(1.89)	(930,524)	(2.08)
Share of other comprehensive income (expense) of								
joint venture accounted for using equity method	(1,177)	(0.00)	(1,584)	(0.00)	(1,584)	(0.00)	=	-
Capital reserve adjustment arising from business								
restructuring	(50,030)	(0.16)	(50,030)	(0.13)	(50,030)	(0.12)	(50,030)	(0.11)
Share based payment reserves	874	0.00	874	0.00	874	0.00	874	0.00
Retained earnings (deficit)								
Appropriated - legal reserve	145,800	0.48	199,845	0.50	199,845	0.48	199,845	0.45
Unappropriated (deficit)	(1,669,103)	(5.38)	2,102,746	5.40	4,969,468	11.95	5,412,272	12.11
Total equity	16,153,185	52.06	21,265,661	54.60	24,534,242	58.99	25,315,260	56.66
Total liabilities and equity	31,029,233	100.00	38,947,081	100.00	41,592,677	100.00	44,677,435	100.00
Book value per share (in Baht)	8.86		11.67		13.46		13.89	
Par value (in Baht/share)	1.00		1.00		1.00		1.00	
Number of issued and paid-up ordinary shares	1,822,464	,564	1,822,464,	564	1,822,464,	564	1,822,464	564

Thoresen Thai Agencies Public Company Limited and its Subsidiaries Statement of income

	Year end	ded	Year end	ed	Year end	ed	Six-month perio	od ended
	31 Decembe	er 2020	31 Decembe	r 2021	31 Decembe	r 2022	30 June 2	2023
	Thousand Baht	%	Thousand Baht	%	Thousand Baht	%	Thousand Baht	%
Revenues								
Revenues from services								
Freight charges	4,747,732	37.01	11,718,532	52.96	14,016,727	47.81	4,188,622	38.90
Offshore service income	2,616,657	20.40	3,605,252	16.29	7,905,769	26.96	3,617,558	33.60
Service and commission income	570,961	4.45	835,092	3.77	985,847	3.36	459,916	4.27
Revenues from sales	4,894,470	38.15	5,969,199	26.98	6,412,213	21.87	2,500,676	23.23
Total revenues	12,829,820	100.00	22,128,075	100.00	29,320,556	100.00	10,766,772	100.00
Costs								
Cost of providing services								
Vessel operating expenses	3,932,436	30.65	6,992,816	31.60	8,587,642	29.29	3,168,860	29.43
Offshore service expenses	2,983,332	23.25	3,662,739	16.55	7,266,002	24.78	3,306,315	30.71
Service and commission expenses	448,842	3.50	665,037	3.01	773,831	2.64	358,630	3.33
Cost of sales	3,772,640	29.41	4,847,940	21.91	5,259,584	17.94	2,130,787	19.79
Total costs	11,137,250	86.81	16,168,532	73.07	21,887,059	74.65	8,964,592	83.26
Gross profits	1,692,570		5,959,543		7,433,497		1,802,180	
Other income	179,990	1.40	553,089	2.50	267,788	0.91	568,883	5.28
Profits before expenses	1,872,560		6,512,632		7,701,285		2,371,063	
Selling expenses	726,142	5.66	744,898	3.37	856,544	2.92	359,639	3.34
Administrative expenses	1,926,983	15.02	1,619,607	7.32	3,219,207	10.98	869,825	8.08
Total expenses	2,653,125	20.68	2,364,505	10.69	4,075,751	13.90	1,229,464	11.42
Profit (loss) from operating activities	(780,565)		4,148,127		3,625,534		1,141,599	

Thoresen Thai Agencies Public Company Limited and its Subsidiaries Statement of income (Continued)

	Year ended 31 December 2020		Year end 31 Decembe		Year ended 31 December 2022		Six-month period ended 30 June 2023	
	Thousand Baht	%	Thousand Baht	%	Thousand Baht	%	Thousand Baht	%
Share of profit (loss) of associates and joint								
ventures accounted for using equity method	(2,510)	(0.02)	80,206	0.36	167,909	0.57	8,114	0.08
Impact of disposal of shares in an associate	(2,132,897)	(16.62)	-	-	-	-	=	-
Profit (loss) before finance costs and income tax								
expenses	(2,915,972)		4,228,333		3,793,443		1,149,713	
Finance costs	411,335	3.21	416,047	1.88	510,583	1.74	368,617	3.42
Profit (loss) before income tax expenses	(3,327,307)		3,812,286		3,282,860		781,096	
Tax expense	41,364	0.32	126,263	0.57	21,906	0.07	3,215	0.03
Profit (loss)	(3,368,671)	(26.26)	3,686,023	16.66	3,260,954	11.12	777,881	7.22
Profit (loss) attributable to:								
Owners of parent	(1,944,599)	(15.16)	3,858,651	17.44	3,269,147	11.15	844,730	7.85
Non-controlling interests	(1,424,072)	(11.10)	(172,628)	(0.78)	(8,193)	(0.03)	(66,849)	(0.63)
	(3,368,671)	(26.26)	3,686,023	16.66	3,260,954	11.12	777,881	7.22
Basic earnings (loss) per share (in Baht)	(1.07)		2.12		1.79		0.46	
Par value (Baht/Share)	1.00		1.00		1.00		1.00	
Weighted average number of ordinary shares								
outstanding (share)	1,822,464	,564	1,822,464,	564	1,822,464,	564	1,822,464,	.564

Thoresen Thai Agencies Public Company Limited and its Subsidiaries Statement of cash flow

(Unit: Thousand Baht)

				Six-month period
	Year ended	Year ended	Year ended	ended
	31 December 2020	31 December 2021	31 December 2022	30 June 2023
Cash flows from operating activities				
Profit (loss) for the year	(3,368,671)	3,686,023	3,260,954	777,881
Adjustments to reconcile profit (loss) to cash receipts (payments)				
Depreciation and amortisation of property, plant and equipment,				
right-of-use assets, intangible assets and investment properties	1,474,109	1,532,101	1,849,928	1,047,166
(Reversal of) allowance for expected credit losses	(1,259)	18,242	(3,501)	29,344
Other amortisation and provisions	44,617	16,746	38,757	20,375
(Reversal of) allowance for inventories devaluation	(897)	(368)	(1,850)	601
Write-off on property, plant and equipment, and				
intangible assets	1,053	11,291	4,687	7,120
Gain on bargain purchase	(186)	-	-	-
Revenue from digital assets mining	-	-	(9,247)	(13,429)
Net gain on disposal of digital assets	-	-	-	(89,295)
(Reversal of) impairment loss	237,006	136,543	1,215,960	(203,979)
Provisions for employee benefits	29,752	26,371	38,948	23,249
Finance costs	411,335	416,047	510,583	368,617
Tax expense	41,364	126,263	21,906	3,215
Net gain on disposals of property, plant and equipment and				
intangible assets	(2,134)	(20,105)	(2,885)	(138)
Loss on liquidation of investments in associate	-	8,828	-	-
Dividend income from other investments	(15,403)	(14,369)	(11,228)	(5,475)
Net unrealized (gain) loss on financial instrument				
designed as at FVTPL	27,822	(209,850)	322,438	50,475
Net (gain) loss on disposals of other current financial assets	161,873	(34,526)	(12,770)	(6,477)
Impact of disposal of share in associate and joint venture	2,132,897	-	-	(105,240)
Share of (profit) loss of associates and joint ventures accounted				
for using the equity method	2,510	(80,206)	(167,909)	(8,114)
Unrealised (gain) loss on exchange rates	8,079	(13,838)	(51,690)	63,886
Realised (gain) loss on exchange rates	(3,534)	(3,669)	11,237	2,637
	1,180,333	5,601,524	7,014,318	1,962,419

Thoresen Thai Agencies Public Company Limited and its Subsidiaries Statement of cash flow (Continued)

(Unit: Thousand Baht)

				Unit: Thousand Baht)
	Year ended	Year ended	Year ended	Six-month
	31 December 2020	31 December 2021	31 December 2022	period ended 30 June 2023
Character and a LILLING	31 December 2020	31 December 2021	31 December 2022	30 Julie 2023
Changes in operating assets and liabilities		(, , , , , , , , ,)	((444.040)
Trade receivables	300,932	(1,101,381)	(301,272)	(411,013)
Other current receivables	188,806	617,346	25,195	(41,597)
Receivables from related parties	(23,106)	(608,181)	447,457	(54,605)
Inventories, vessel supplies and spare parts	237,406	(345,376)	(359,547)	422,734
Prepayments	(24,892)	(732)	(30,153)	(91,871)
Other current assets	(198,346)	(356,857)	(7,121)	93,133
Lease receivables	-	-	-	(9,663)
Other non-current assets	(42,092)	40,279	(577,941)	(32,967)
Trade payables	538,628	637,855	246,275	(20,077)
Other current payables	(20,798)	15,147	63,581	82,791
Payables to related parties	(636,176)	(21,119)	69,850	(49,234)
Advances from customers	(7,882)	100,504	(17,557)	(78,511)
Accrued expenses	(249,296)	589,262	(234,769)	(166,929)
Other current liabilities	(5,343)	8,450	138,294	34,824
Other current liabilities	1,963	1,289	2,043	(2,985)
	, in the second	1	, in the second second	(17,145)
Provision for employee benefits paid	(8,091)	(11,833)	(13,161)	
Taxes paid	(69,517)	(44,764)	(133,517)	(45,297)
Net cash from operating activities	1,162,529	5,121,413	6,331,975	1,574,007
Cash flows from investing activities	((0(547)	205 702	4 040 704	00.446
Net proceeds from (payments for) other current financial assets	(606,547)	395,733	1,318,734	83,146
Dividends received from other current financial assets Dividends received from other non-current financial assets	15,403	6,416 7,953	8,998 2,230	5,188
Payments for other non-current financial assets	(646)	(179,099)	(648,527)	287 (36,711)
Increase in advance payment for investments	(040)	(179,099)	(115,784)	(42,624)
Net proceeds from (payments for) short-term loans to	_	_	(113,704)	(42,024)
related parties	(41,814)	(29,114)	(231,783)	110,032
Proceeds from sale of investment in associate	981,395	(2),114)	(231,103)	185,112
Payments for investments in subsidiaries, associates and	,01,000			100,112
joint ventures	(74,728)	(148,653)	(257,729)	-
Dividends received from associates and joint ventures	76,872	115,445	156,816	67,078
	,	,	ŕ	ŕ
Proceeds from (payments for) short-term loans to other parties	-	-	(91,622)	8,531
				·
Proceeds from (payments for) long-term loans to related parties	-	-	39,771	(4,800)
Payments for long-term loan to other company	(14,946)	(36,168)	(35,668)	-
Proceeds from liquidation of investment in associate	-	5,742	-	-
Proceeds from sale of property, plant, and equipment and				
intangible assets	9,881	63,758	4,767	790
Acquisition of property, plant, and equipment and intangible				
assets	(1,763,388)	(1,289,941)	(3,412,914)	(1,730,166)
Acquisition of support vessels	-	(534,718)	-	-
Payment for acquisition of business	(500)	-	-	-
Net cash used in investing activities	(1,419,018)	(1,622,646)	(3,262,711)	(1,354,137)

Thoresen Thai Agencies Public Company Limited and its Subsidiaries Statement of cash flow (Continued)

(Unit: Thousand Baht)

			((Jnit: Thousand Baht)
	V	Varu an dad	Varu au da d	Six-month period
	Year ended	Year ended	Year ended	ended
Could flow for County and Miles	31 December 2020	31 December 2021	31 December 2022	30 June 2023
Cash flows from financing activities				
Proceeds from increase of investment from non-controlling				7.045
interests of subsidiaries	16,800	9,000	12,000	7,865
Net (increase) decrease in restricted cash at bank for				
long-term borrowings	64,932	32,178	(7,642)	(480)
Net proceeds (repayment) of bank overdrafts and				
short-term borrowings	(140,228)	45,062	388,816	(207,523)
Proceeds from long-term borrowings	1,398,637	401,965	-	-
Repayments of long-term borrowings and				
finance lease liabilities	(1,125,541)	(1,536,660)	(1,482,038)	(817,590)
Proceeds from issue of debenture	705,344	3,454,586	-	3,734,328
Repayment of debenture	-	(1,805,200)	(1,500,000)	(716,200)
Dividends paid to owners of the Company	(109,346)	(36,449)	(400,929)	(400,924)
Dividends paid to non-controlling interests	(15,933)	(22,302)	(15,931)	(9,559)
Finance costs paid	(387,785)	(388,200)	(475,411)	(310,467)
Net cash from (used in) financing activities	406,880	153,980	(3,481,135)	1,279,450
Net increase (decrease) in cash and cash equivalents, before effect				
of exchange rates	150,391	3,652,747	(411,871)	1,499,320
Cash and cash equivalents at the beginning of year	4,338,908	4,477,176	8,273,581	8,430,312
Cash and cash equivalents held in the subsidiary at				
the acquisition date	1,563	-	-	=
Foreign currency translation differences for foreign operations	(3,409)	169,951	481,041	(18,957)
Effect of exchange rate changes on balances held in				
foreign currencies	(10,277)	(26,293)	87,561	(88,793)
Cash and cash equivalents at ending of year	4,477,176	8,273,581	8,430,312	9,821,882
Non-cash transaction				
Unpaid liabilities from purchase of property, plant, and equipment				
and intangible assets	86,880	73,433	47,634	95,632
Unreceived other accounts receivable from disposal of property,				
plant, and equipment	-	534,718	-	-
Lease agreements for right-of-use-assets	-	62,792	1,316,566	203,660
Dividend payables	3,954	3,949	3,949	3,948
Dividend receivables from associates and joint venture	8,726	-	45,957	9,776
Right of use asset transferred	18,046	=	-	-
Transfer from advance payment for investment to investment in				
associate	1,093	-	-	-

Table of TTA's key financial ratios for the year 2020-2022 and second Quarter of 2023

Details	Unit	Year 2020	Year 2021	Year 2022	At the end of second quarter 2023				
Liquidity Ratio									
Current Ratio	Times	2.25	2.83	2.13	2.48				
Profitability Ratio									
Gross Profit margin	Percentage	13.19	26.93	25.35	21.02 ^{/1}				
Net Profit margin	Percentage	(9.50)	16.25	11.02	7.99 ^{/1}				
Net profit margin - attributable to owners of the parent	Percentage	(5.40)	17.01	11.05	7.90 ^{/1}				
Return on equity	Percentage	(5.91)	16.91	12.51	7.67 ^{/1}				
Return on equity - attributable to owners of the parent	Percentage	(4.09)	20.62	14.28	8.57 ^{/1}				
Efficiency Ratio									
Return on total assets	Percentage	(3.83)	10.54	8.10	4.90 ^{/1}				
Financial Policy Ratio									
Debt to equity ratio	Times	0.62	0.60	0.50	0.57				
Interest coverage ratio	Times	1.79	13.89	11.13	7.48				
Interest bearing debt to equity ratio	Times	0.50	0.44	0.35	0.42				
Debt service coverage ratio	Times	0.21	1.88	1.26	1.26				

Remark $^{\prime 1}$ means calculation from data trailing 12 months from 1 July 2022 to 30 June 2023

Mermaid Maritime Public Company Limited ("MML") Statement of financial position

	At 31 Decem	ber 2020	At 31 Decem	At 31 December 2021		per 2022	At 30 Jur	ne 2023
Assets	Thousand	%	Thousand	%	Thousand	%	Thousand	%
	USD		USD		USD		USD	
Assets								
Cash and cash equivalent	37,756	14.49	7,983	3.09	7,801	2.68	2,447	0.81
Current investment	9,714	3.73	2,874	1.11	=	=	=	-
Trade and other accounts receivable	35,296	13.55	75,698	29.27	63,931	21.93	85,731	28.44
Short-term loan to related party	-	=	=	=	1,250	0.43	1,478	0.49
Supplies and spare parts	354	0.14	346	0.13	948	0.33	585	0.19
Total current assets	83,120	31.91	86,901	33.60	73,930	25.36	90,241	29.94
Restricted deposit at financial institution	9,193	3.53	8,187	3.17	8,405	2.88	8,419	2.79
Investments in associate	22,407	8.60	22,397	8.66	22,381	7.68	22,366	7.42
Investments in joint venture	1,571	0.60	4,521	1.75	6,119	2.10	7,309	2.43
Long-term loan to related party	-	-	1,082	0.42	-	-	-	-
Other non-current receivable to related parties	-	=	=	=	16,000	5.49	16,000	5.31
Investment properties	492	0.19	449	0.17	406	0.14	384	0.13
Property, plant and equipment	143,191	54.97	132,757	51.33	134,195	46.04	131,088	43.49
Right-of use assets	382	0.15	203	0.08	29,355	10.07	24,837	8.24
Goodwill	-	-	-	-	-	-	-	-
Intangible assets	13	0.00	2,000	0.77	=	=	41	0.01
Deferred tax assets	54	0.02	57	0.02	616	0.21	620	0.21
Other non-current assets	84	0.03	78	0.03	84	0.03	95	0.03
Total assets	260,507	100.00	258,630	100.00	291,490	100.00	301,400	100.00

Mermaid Maritime Public Company Limited ("MML") Statement of financial position (Continued)

	At 31 December 2020		At 31 Decem	At 31 December 2021		ber 2022	At 30 June 2023	
	Thousand	%	Thousand	%	Thousand	%	Thousand	%
	USD		USD		USD		USD	
Liabilities								
Short-term borrowing from financial institution	-	-	-	-	-	-		-
Trade and other account payable	22,443	8.62	42,763	16.53	54,178	18.59	57,395	19.04
Short-term borrowing from parent company	-	-	-	-	4,000	1.37	11,500	3.82
Current portion of long-term borrowing from parent	-	-	3,000	1.16	5,000	1.72	12,000	3.98
company								
Current portion of long-term borrowing from financial	13,544	5.20	14,209	5.49	14,209	4.87	22,209	7.37
institution								
Current portion of lease liabilities	206	0.08	123	0.05	8,683	2.98	8,883	2.95
Current income tax payable	509	0.20	862	0.33	2,238	0.77	1,799	0.60
Total current liabilities	36,702	14.09	60,957	23.57	88,308	30.30	113,786	37.75
Long-term borrowing from parent company	-	-	2,000	0.77	-	-	5,500	1.82
Long-term borrowing from financial institution	43,869	16.84	32,485	12.56	18,275	6.27	3,171	1.05
Lease liabilities	222	0.09	78	0.03	21,129	7.25	16,525	5.48
Deferred tax liabilities	-	-	-	-	19	0.01	15	0.00
Provision for employee benefits	2,411	0.93	2,437	0.94	2,820	0.97	3,114	1.03
Total liabilities	83,204	31.94	97,957	37.88	130,551	44.79	142,111	47.15

Mermaid Maritime Public Company Limited ("MML") Statement of financial position (Continued)

	At 31 December 2020		At 31 Decem	ber 2021	At 31 Decem	ber 2022	At 30 June	2023
	Thousand	%	Thousand	%	Thousand	%	Thousand	%
	USD		USD		USD		USD	
Non-controlling interests	(277)	(0.11)	(286)	(0.11)	246	0.08	273	0.09
Equity								
Issued and paid-up share capital	47,322	18.17	47,322	18.30	47,322	16.23	47,322	15.70
Share premium in ordinary shares	343,5436	131.87	343,536	132.83	343,536	117.85	343,536	113.98
Retaine earnings (loss)	(211,082)	(81.03)	(226,505)	(87.58)	(226,772)	(77.80)	(228,450)	(75.80)
Other components of equity	(2,196)	(0.84)	(3,392)	(1.31)	(3,392)	(1.16)	(3,392)	(1.13)
Equity attributed to owner of the parent	177,580	68.17	160,961	62.24	160,694	55.13	159,016	52.76
Total Equity	177,303	68.06	160,675	62.12	160,940	55.21	159,289	52.85
Total liability and equity	260,507	100.00	258,632	100.00	291,491	100.00	301,400	100.00
Book value per share (in Baht)	3.77	,	3.80		3.94		4.01	
Par value (in Baht/share)	1.00		1.00		1.00		1.00	
Number of issued and paid-up ordinary shares	1,413,328	8,857	1,413,328	3,857	1,413,328	3,857	1,413,328	3,857

Mermaid Maritime Public Company Limited ("MML")

Statement of income

	Year ended		Year ended		Year ended		Six-month	period
	31 December 2020		31 December 2021		31 December 2022		ended 30 June 2023	
	Thousand	%	Thousand	%	Thousand	%	Thousand	%
	USD		USD		USD		USD	
Revenues from services	83,779	100.00	111,592	100.00	223,935	100.00	105,639	100.00
Cost of providing services	(95,352)	(113.81)	(113,225)	(101.46)	(206,480)	(92.21)	(96,607)	(91.45)
Gross profit	(11,573)	(13.81)	(1,633)	(1.46)	17,455	7.79	9,032	8.55
Other income	286	0.34	2,633	2.36	1,247	0.56	1,032	0.98
Profits before expenses								
Administrative expenses	(24,664)	(29.44)	(14,395)	(12.90)	(15,452)	(6.90)	(10,448)	(9.89)
Profit (loss) from operating activities	(35,951)	(42.91)	(13,395)	(12.00)	3,250	1.45	(384)	(0.36)
Interest income	80	0.10	14	0.01	126	0.06	74	0.07
Share of profit of joint venture and associate accounted for	(000)	1.00	F22	0.40	0.007	1.00	4 475	1 11
using equity method, net of tax	(908)	1.08	533	0.48	2,897	1.29	1,175	1.11
Profit on foreign exchange	-	-	-	-	-	-	260	0.25
Net loss on foreign exchange	15	0.02	444	0.40	1,033	0.46	-	-
Loss from disposal of investment in joint venture	(68,085)	(81.27)	-	-	-	-	-	-
Profit (loss) before finance costs and income tax expenses	(104,879)	(125.19)	(13,292)	(11.91)	5,240	2.34	(1,125)	1.06
Finance costs	(2,229)	(2.66)	(1,629)	(1.46)	(3,317)	(1.48)	(2,621)	(2.48)
Profit (loss) before income tax expenses	(107,108)	(127.85)	(14,921)	(13.37)	1,923	0.86	(1,496)	(1.42)
Tax expense	(2,486)	2.97	(750)	(0.67)	(1,585)	(0.71)	(155)	(0.15)
Profit (loss)	(104,594)	(130.81)	(15,671)	(14.04)	338	0.15	(1,651)	(1.56)
Basic earnings (loss) per share (in Baht)	(2.431	13)	(0.356	3)	0.0104		(0.039)	0)
Par value (Baht/Share)	1.00)	1.00		1.00		1.00	
Weighted average number of ordinary shares outstanding (share)	1,413,32	8,857	1,413,328	3,857	1,413,328	3,857	1,413,328	3,857

Mermaid Maritime Public Company Limited ("MML") Statement of cash flow

(Unit : Thousand USD)

				Six-month period
	Year ended 31	Year ended 31	Year ended 31	ended 30 June
	December 2020	December 2021	December 2022	2023
Cash flows from operating activities				
Profit (loss) for the year	(109,594)	(15,671)	338	(1,651)
Adjustments to reconcile profit (loss) to cash receipts (payments)				
Tax expense	2,486	750	1,585	155
Finance costs	2,229	1,629	3,317	2,621
Depreciation	14,506	14,776	18,726	12,367
Amortisation	41	13	-	6
(Reversal of) expected credit loss	10,006	688	(505)	(1,774)
Unrealised gain on exchange	(463)	(5,075)	(812)	-
Gain from revaluation of trading securities	(507)	(3)	-	-
Gain from sale of trading securities	657	(132)	(2)	-
Loss from revaluation of investment in mutual fund	-	129	-	-
Gain from sale of investment in mutual fund	-	-	(4)	-
Share of profit of joint ventures and associate accounted for using	908	(533)	(2,897)	(1,175)
equity method, net of tax				
Gain on liquidation of subsidiary	-	(1,258)	=	10
Gain on disposal of investment in joint venture	-	-	(31)	-
Gain on disposals of property, plant and equipment	68,085	-	-	-
and intangible assets	(24)	(791)	(85)	(2)
Interest income	(80)	(14)	(126)	(74)
Provision for employee benefits	378	397	517	373
Loss from write-off non-refundable withholding tax	974	508	501	405
	(10,398)	(4,587)	20,522	11,265
Changes in operating assets and liabilities				
Restricted deposit at financial institutions	2,075	1,006	(218)	(14)
Trade and other current receivables	10,196	(20,204)	415	(20,775)
Supplies and spare parts	265	8	(601)	363
Other non-current assets	22	1	(6)	(11)
Trade and other current payables	(7,566)	21,574	10,988	2,950
Exchange rate losses from translating financial statements	-	(1)	=	-
Translation adjustments	-	=	=	-
Net cash generated from (used in) operations	(5,406)	(2,203)	31,100	(6,222)
Provision for employee benefit paid	(109)	(73)	(153)	(79)
Taxes paid	(624)	(580)	(2,557)	(716)
Net cash from (used in) operating activities	(6,139)	(2,856)	28,390	(7,017)

Mermaid Maritime Public Company Limited ("MML") Statement of cash flow (Continued)

(Unit : Thousand USD)

1,313

				(Unit : Thousand USD)
				Six-month period
	Year ended 31	Year ended 31	Year ended 31	ended 30 June
	December 2020	December 2021	December 2022	2023
Cash flows from investing activities				
Proceed from sale of current investments	4,343	18,790	2,880	-
Acquisition of current investments	(2,000)	(11,945)	-	-
Increase in short-term loan to related party	-	-	(1,250)	(228)
Proceeds from long-term loan to related party	-	-	1,092	-
Increase in long-term loan to related party	-	(1,140)	-	-
Proceed from sale of current investments	(498)	-	-	-
Proceeds from sale of property, plant and equipment and				
intangible assets	36	2,275	2,087	-
Acquisition of property, plant and equipment and				
intangible assets	(10,660)	(24,638)	(14,931)	(4,231)
Proceeds from sale of interest in joint venture	31,000	-	31	-
Acquisition of interest in joint venture	(35)	(2,557)	-	-
Interest received	135	14	105	45
Net cash used in investing activities	22,321	(19,201)	(9,986)	(4,414)
Cash flows from financing activities				
Proceeds from borrowings from financial institution	7,960	4,492	-	-
Repayment of borrowings from financial institution	(6,644)	(15,268)	(14,272)	(7,136)
Proceeds from short-term borrowing from parent company	-	-	4,000	-
Proceeds from long-term borrowing from parent company	-	5,000	-	20,000
Payment of lease liabilities	(99)	(228)	(5,454)	(5,093)
Interest paid	(2,179)	(1,569)	(2,208)	(1,762)
Net cash used in financing activities	(962)	(7,573)	(17,934)	6,009
Net increase (decrease) in cash and cash equivalents, before				
effect of exchange rates	15,220	(29,630)	470	(5,422)
Effect of exchange rates changes on cash and cash equivalents	40	(143)	(652)	68
Net increase (decrease) in cash and cash equivalents	15,260	(29,773)	(182)	(5,354)
Cash and cash equivalents at 1 January	22,496	37,756	7,983	7,801
Cash and cash equivalents at 31 December	37,756	7,983	7,801	2,447
	<u>1</u>	1	<u> </u>	<u> </u>
Non-cash transactions				
Receivable for purchase of property, plant and equipment	26	-	-	-
Acquisition of interest in joint venture		136	15	_
,		-50		

16,000 551

813

34,071

1,330

1,912

528

Receivable for sales of support vessel

Dividend receivable from joint venture

Lease agreements for purchase of equipment

Payables for purchase of property, plant and equipment

Table of MML's key financial ratios for the year 2020-2022 and Second Quarter of 2023

Details	Unit	Year 2020	Year 2021	Year 2022	At the end of second quarter 2023
Liquidity Ratio					
Current Ratio	Times	2.26	1.43	0.84	0.79
Profitability Ratio					
Gross Profit margin	Percentage	(13.81)	(1.46)	7.79	8.55
Net Profit margin	Percentage	(130.81)	(14.04)	0.15	(1.56)
Efficiency Ratio					
Return on total assets	Percentage	(34.54)	(6.04)	0.12	(0.56)
Financial Policy Ratio					
Debt to Equity Ratio	Times	0.47	0.61	0.81	0.18
Interest coverage ratio	Times	47.03	8.15	(1.58)	(3.73)
Interest Bearing Debt to Equity Ratio	Times	0.33	0.32	0.44	0.4
Debt service coverage ratio	Times	N/A ^{/1}	0.08	1.00	1.03

Remark $^{\prime 1}$ means calculation from data trailing 12 months from 1 July 2022 to 30 June 2023

13.2 Management Discussion and Analysis of Financial Position and Performance for the Year 2022 and 1H/2023

TTA's Management Discussion and Analysis of Financial Position and Performance

<u>For the Year 2022:</u> TTA reported decade high revenues of THB 29,320.6 million, increasing 33 percent YoY and normalized net profits of THB 4,459.1 million. Shipping, Offshore Services, Agrochemical, Food & Beverage, and Other Investments segments contributed 48 percent, 27 percent, 14 percent, 7 percent, and 4 percent to the consolidated revenues, respectively.

<u>For 1H/2023:</u> TTA reported revenues of THB 10,766.8 million, which decreased 24 percent YoY mainly due to the declining Shipping TCE rate from the exceptionally high rate in 2022. Gross profits reported at THB 2,544.7 million, decreased 41 percent YoY in line with the lower revenues. Shipping, Offshore Services, Agrochemical, Food & Beverage, and Other Investments segments contributed 39 percent, 34 percent, 13 percent, 9 percent, and 5 percent to the consolidated revenues, respectively.

Shipping Segment:

For the Year 2022: Shipping's freight revenues were reported at THB 14,016.7 million, which increased 20 percent YoY, mainly due to higher freight rates, increasing operating days of the owned fleet and the depreciation of the Thai THB against the US Dollar. The TCE rate was averaged of USD 24,763 per day in 2022 and continued to outperform the net Supramax market rate of USD 21,045 by 18 percent. Meanwhile, vessel operating expenses (OPEX) remained low at USD 3,936 per day, 14 percent lower than industry OPEX of USD 4,588 per day. Due to a higher TCE rate and consistently low OPEX, gross profits increased 14 percent YoY to THB 5,983.0 million with a stable per-day gross profit margin at 81 percent.

<u>For 1H/2023:</u> Shipping's freight revenues were reported at THB 4,188.6 million, which decreased 44 percent YoY due to the declined Shipping TCE rate decreased to USD 14,209 per day. However, it continued outperforming the net Supramax TC rate of USD 9,935 per day by 43 percent. Meanwhile, OPEX increased 11 percent YoY to USD 4,399 per day, but OPEX remained 4 percent below the industry OPEX. As a result, the per-day gross profit margin was 64 percent in 1H/2023. The gross profits accordingly declined 61 percent YoY to THB 1,288.6 million.

Offshore Services Segment:

For the Year 2022: Offshore Services segment recorded revenues of THB 7,905.8 million, which increased 119 percent YoY, mainly from all service segments. Revenues from the decommissioning T&I and the cable laying businesses increased significantly due to service expansion and accounted for 49 percent of Offshore Services segment's revenues. Meanwhile, revenues from subsea-IRM also rose 38 percent YoY due to an increasing subsea non-vessel project, a higher day rate, and a higher performing subsea-IRM vessel utilization rate of 79 percent in 2022 compared to 66 percent in 2021. As a result, gross profits strongly increased 364 percent YoY to THB 1,160.2 million, mainly from a larger margin of cable laying projects, and decommissioning T&I projects. In addition, there were share profits from a joint venture of THB 100.2 million, increasing 432 percent YoY.

<u>For 1H/2023:</u> Offshore Services segment's revenues were recorded at THB 3,617.6 million, which increased 12 percent YoY from almost all service segments, especially subsea-IRM revenues. In addition, the utilization rate of subsea-IRM vessels has increased to 99 percent in 1H/2023 compared to 71 percent in 1H/2022. Consequently, gross profits increased 204 percent YoY to THB 641.9 million. Likewise, the gross profit margin increased from 7 percent in 1H/2022 to 18 percent.

Agrochemical Segment:

For the Year 2022: Agrochemical segment recorded revenue of THB 4,246.3 million, which increased 8 percent YoY from all segments. Revenues from fertilizer increased 5 percent YoY due to rising in fertilizer selling price. However, the total fertilizer sales volume decreased by 36 percent YoY from 224.2 Ktons in 2021 to 143.3 Ktons in 2022 because of the decrease in domestic sales volume in Vietnam. In addition, sales revenue of pesticides increased 43 percent YoY due to the successful promotion of substituted products to glyphosate. Service income from factory management also increased 25 percent YoY to THB 75.0 million due to the acquisition of a 10,000 square-meter warehouse and higher demand. Cost of sales and services increased 6 percent YoY mainly from rising fertilizer costs. However, Agrochemical segment has been able to adjust the fertilizer selling price and maintained the gross profit margin at 14 percent in 2022. As a result, gross profits increased by 19 percent YoY to THB 583.0 million.

<u>For 1H/2023</u>: Agrochemical segment's revenues amounted to THB 1,365.9 million, which decreased 21 percent YoY due to decreased fertilizer sales and pesticides netting with increased revenues from factory area management services. Revenues from fertilizer decreased by 24 percent YoY due to lower fertilizer sales volume. Total fertilizer sales volume in 1H/2023 was recorded at 57.3 Ktons, which domestic fertilizer sales volume accounted for 81 percent of total fertilizer sales volume, totalling 46.6 Ktons increasing 8 percent YoY from fertilizer demand recovery amid the decreasing selling price while fertilizer export volume decreased 47 percent YoY to 10.6 Ktons. Sales revenue of pesticides also decreased 2 percent YoY to THB 128.3 million. However, Service income from factory area management also increased 15 percent YoY to THB 54.4 million resulting from to the acquisition of a 10,000 square-meter warehouse and higher warehousing demand. Gross profits reported at THB 113.2 million.

As a result, for the Year 2022: TTA's EBITDA increased 22 percent YoY to THB 6,643.2 million. Finance costs increased 23 percent YoY to THB 510.6 million primarily due to increasing lease liabilities from a long-term charterer vessel for Offshore Services and the rising interest rate of newly issued debentures and loans from financial institutions. In addition, there were realized/unrealized losses from foreign exchanges of THB 113.6 million, comprising a net realized foreign exchange gain of THB 179 million and a net unrealized foreign exchange loss of THB 292 million. 54 percent of net unrealized foreign exchange loss were from loans to subsidiaries in the US Dollar and from dividends received from subsidiaries which at the end of the financial period US Dollar depreciate against Thai THB. Regarding the US Dollar loan to MML at the end of the financial period reported an unrealized gain from the exchange rate. There were also net non-recurring losses of THB 1,190.3 million mainly from impairment of investment due to asset devaluation of a joint venture under Other Investments segment and mark to market losses in digital assets. In summary, TTA reported a decade-high normalized net profit of THB 4,459.1 million, increasing 11 percent YoY, and net profits of THB 3,269.2 million, decreasing 15 percent YoY mainly from the extraordinary and non-cash loss per above-mentioned.

As of 31 December 2022: TTA had total assets of THB 41,592.7 million, which increased by THB 2,645.6 million or 7 percent from the end of 2021, mainly due to an increase in digital assets, right-of-use assets, trade receivables, and other non-current assets. On the other hand, total liabilities decreased by THB 680.2 million or 5 percent from the end of 2021 to THB 13,866.6 million, mainly due to a decrease in debentures from the repayment in January 2022 at THB 1,500.0 million and long-term borrowings from the loan repayment schedule. Total equity increased by THB 3,325.8 million or 14 percent from the end of 2021 to THB 27,726.1 million, mainly from net profits in this year.

For 1H/2023: TTA's EBITDA decreased by 55 percent YoY to THB 1,475.8 million. Financial costs increased 72 percent YoY to THB 368.6 million from the new debenture issuance of THB 3,772.5 million in January 2023 and an increase in interest rates from the new debentures and loans from financial institutions. In addition, there were realized/unrealized gains from foreign exchange of THB 171.5 million due to unrealized gains mainly from loans to related parties and short-term investment in US dollar due to the depreciation of Thai THB against US Dollar. Furthermore, there were net extraordinary gains to TTA of THB 374.5 million mainly from a reversal of the provision of digital assets, sales of investment in a joint venture under Other Investments segment, and gains from selling digital assets. In summary, net profits to TTA were reported at THB 844.7 million, decreasing 58 percent YoY.

As of 30 June 2023: TTA had total assets of THB 44,677.4 million, which increased by THB 3,084.8 million or 7 percent from the year-end 2022, mainly due to an increase in cash and cash equivalents, property, plant, and equipment, and digital assets. On the other hand, total liabilities increased by THB 2,288.0 million or 17 percent from the year-end 2022 to THB 16,154.6 million, mainly due to an issue of new debentures amount to THB 3,772.5 million in January 2023. Total equity increased by THB 796.8 million or 3 percent to THB 28,522.8 million mainly from net profits of 1H/2023.

MML's Management Discussion and Analysis of Financial Position and Performance

<u>For the Year 2022</u>: MML's revenue from rendering services is USD 223.94 million, an increase of USD 112.34 million or 100.67 percent from the year 2021 which was USD 111.59 million, due to the relaxation of quarantine measures to prevent the spread of COVID-19, including the recognition of increasing revenue from cable laying, and installation and decommissioning projects.

For 1H/2023: MML's revenue from rendering services is USD 105.64 million, an increase of USD 10.32 million, or a growth of 10.82 percent from the first half of 2022, which had a service revenue of USD 95.32 million. This increase was from almost every service segments especially revenue from subsea non-vessel projects. In addition, the utilization rate of subsea-IRM vessels increased to 99 percent in the first half of 2023 compared to the same period last year at 71 percent.

<u>For the Year 2022:</u> MML's gross profit is USD 17.46 million, or 7.79% of gross profit, with an increase of USD19.09 million or 1.63% of gross profit compared to 2021 which gross loss of USD 1.46 million due to the relaxation of quarantine measures to prevent the spread of COVID-19 virus which affect the increase revenue to compensate for existing fixed costs while recognizing revenue from cable laying projects, including installation and decommissioning, which will play a role in generating revenue for MML.

As of 31 December 2022: MML's total assets is USD 291.49 million, an increase of USD 32.86 million from as of 31 December 2021 with total assets equal to USD 258.63 million, due to the increase in other non-current account receivable to joint venture and right-of uses of USD 29.16 million. MML's total liabilities increased to USD 130.55 million from USD 32.59 million as of 31 December 2020 which was USD 97.96 million, due to the increase of USD 21.05 million from lease liabilities. MML's shareholders' equity is USD 160.94 million, an increase of USD 0.27 million as of 31 December 2021, shareholders' equity was USD 160.68 million due to the net profit of USD 0.34 million.

<u>For 1H/2023</u>: MML's gross profit is USD 9.03 million, representing an initial profit margin of 8.54%. This shows an increase of USD 7.98 million compared to the first half of 2022, which had an initial profit of USD 1.05 million, or an initial profit margin of 1.10%. This significant improvement is attributed to the increased utilization rate of subsea-IRM vessels as mentioned above and increasing gross profit from submarine pipeline and cable laying business.

As of 30 June 2023: MML's total assets is USD 301.40 million, an increase of USD 9.91 million from the total assets recorded on 31 December 2022, which stood at USD 291.49 million. This increase primarily stemmed from a rise in trade receivables and other receivables, amounting to USD 21.8 million. MML's total liabilities USD 142.11 million, reflecting an increase of USD 11.56 million from the total liabilities recorded on 31 December 2022, which stood at USD 130.55 million. This increase was primarily due to a rise in long-term financial institution debt, which increased by USD 7.00 million. MML's shareholders' equity is USD 159.29 million, a decrease of USD 1.56 million from the shareholders' equity recorded on 31 December 2022, which was USD 160.94 million due to the net loss of USD 1.65 million.

14. List of Shareholders who have no Rights to Vote on this Agenda item as of 10 October 2023*

No.	Shareholders	Number of Shares	Percentage of Total
			Issued and Paid-up
			Shares
1.	Mr. Chalermchai Mahagitsiri ^{/1}	427,679,159	23.47
	 Mr. Chalermchai Mahagitsiri 	277,679,159	15.24
	■ Credit Suisse AG, Singapore Branch	150,000,000	8.23
2.	Ms. Ausana Mahagitsiri	99,866,937	5.48
3.	Mr. Prayudh Mahagitsiri ^{/2}	110,152,458	6.04
	■ Mr. Prayudh Mahagitsiri	87,531,758	4.80
	■ DBS Bank Ltd. AC DBS Nominees-PB Clients	22,620,700	1.24
4.	Mrs. Suvimol Mahagitsiri	41,625,623	2.28
5.	Mr. Prasert Bunsumpun	182,000	0.01

^{*} The latest book closing of TTA

Remark

15. Proxy Forms

Shareholders may appoint a member of the Audit Committee as their proxy to vote on their behalf at the e-EGM as details in the Proxy Forms enclosed to the Notice calling for the e-EGM.

The aforementioned connected transaction has been reviewed by the Audit Committee at its meeting No. 10/2023 on 25 September 2023 and has agreed by the Board of Directors at its meeting No. 06/2023 on 25 September 2023 for further propose to the e-EGM for approval.

Mr. Chalermchai Mahagitsiri indirectly held 150,000,000 shares under a custodian account. The combined shares of Mr. Chalermchai Mahagitsiri both direct and indirect is totaling 427,679,159 shares or 23.47 percent of the total issued and paid-up shares of the Company.

Mr. Prayudh Mahagitsiri indirectly held 22,620,700 shares under a custodian account. The combined shares of Mr. Prayudh Mahagitsiri both direct and indirect is totaling 110,152,458 shares or 6.04 percent of the total issued and paid-up shares of the Company.

Enclosure 2

Documents verifying eligibility to attend the e-EGM

Attendance Registration

Please follow "Guidelines for Attending of Electronic Meeting by Inventech Connect" as per <u>Enclosure 4</u> and provide the documents verifying eligibility to attend the e-EGM as follows:

1) Attendance e-EGM in person

1.1) For an individual shareholder

Thai citizen N	Non-Thai citizen
 I.D. card; or Government officer I.D. card; or State enterprise employee I.D. card; or Driver's license which is still valid	Passport (still valid)

In case the shareholder has changed the name/last name, the evidence of the name/last name change must also be provided.

1.2) For a juristic entity shareholder (attending by its authorized director)

Jur	ristic entity incorporated in Thailand	Juristic entity incorporated outside Thailand		
1.	The Affidavit of such entity issued within 1 (one) year by the Department of Business Development, Ministry of Commerce; and) 1 S	The Affidavit of such entity issued within 1 (one) year, stating information of entity's name, address of headquarter and statement showing that the attending director is the	
2.	I.D. card, or a government officer I.D. card, or a state enterprise employee I.D. card, or a driver's license, or passport (in case of a foreigner) which is not yet expired of the authorized director who attends the Meeting	2. 1	authorized director of such entity; <u>and</u> I.D. card, or a government officer I.D. card, or a state enterprise employee I.D. card, or a driver's license, or passport (in case of a foreigner) which is not yet expired of the authorized director who attends the Meeting	

2) Attendance by proxy

2.1) In the case that the shareholder wishes to appoint a proxy to attend the e-EGM on her/his/its behalf, the said shareholder shall fill out and sign on the Proxy Form enclosed with this Meeting notice as follows:

2.1.1) In case of the shareholder is an individual:

- (a) a copy of an I.D. card, or a government officer I.D. card, or a state enterprise employee I.D. card, or a driver's license, or a passport (in case of a foreigner) of the shareholder which is not yet expired and certified by the shareholder; and
- (b) a copy of an I.D. card, or a government officer I.D. card, or a state enterprise employee I.D. card, or a driver's license, or a passport (in case of a foreigner) of the proxy which is not yet expired and certified by the proxy.

2.1.2) In case of the shareholder is a juristic entity:

- (a) <u>Juristic entity incorporated in Thailand:</u> The Affidavit of such entity issued within 1 (one) year by the Department of Business Development, Ministry of Commerce, or
- (b) <u>Juristic entity incorporated outside Thailand:</u> The Affidavit of such entity issued within 1 (one) year, stating information of entity's name, address of head quarter and statement showing that the name(s) of the authorized person(s) to sign on behalf of such entity together with any restrictions on or conditions attached to the person(s) signing power (if any);

A copy of an I.D. card, government officer identification card, state enterprise employee card, driver's license, or passport (in case of foreigner) of the authorized person(s), which is not expired and signed/certified a copy the above documents.

a copy of an I.D. card, a government officer I.D. card, a state enterprise employee I.D. card, a driver's license; or a passport (in case of a foreigner) of the proxy which is not yet expired and certified by the proxy.

In case the original document is not in English, it shall be translated into English and certified correct translation by the authorized person(s) of such juristic person.

In the case that the **foreign institution shareholder appoints a commercial bank in Thailand as its custodian**, the documents in 2.1.2 (a) and (b) may not be required, given that the custodian has provided sufficient proof already. However, additional document includes a letter certifying that the person signing the proxy form is authorized to engage in custodian business shall be provided. The Company reserves the right to request any further documents as it deems appropriate.

- 2.1.3) In order to encourage all shareholders to execute their rights to attend the e-EGM, in the event that any shareholder is unable to attend the Meeting in person and unable to find a proxy, such shareholder may appoint one of the designated Independent Directors of the Company as her/his/its proxy to attend and vote on her/his/its behalf, by submitting the completely filled out and signed Proxy Form together with the supporting documents to the Company Secretary in advance by 24 November 2023.
- **2.2**) All photocopies must be certified true and correct by the relevant shareholder on each and every page of the photocopies. <u>In the case of document produced or executed outside Thailand, such documents must be notarized by a notary public.</u>
- **2.3**) Each Proxy Form must be affixed with duty stamp(s) for the value of THB 20.
- **2.4)** Proxy Form B and Form C is enclosed with this Meeting notice and are available for downloading from the Company's website at www.thoresen.com or downloading from the following QR Code.



2.5) Each Shareholder may appoint one of the Independent Directors of the Company to attend and vote on her/his/its behalf. Profiles of Independent Directors to serve as a proxy for shareholders are shown in Enclosure 5.

Voting Method

- Each agenda would be considered in order as set out in the invitation letter to this Meeting. The details
 of each agenda would be presented and then shareholders would be granted opportunities to raise
 questions thereafter and the Company would announce the result of voting to the Meeting after vote
 counting finished.
- 2. Each shareholder had one vote for each share. Shareholders might vote for or against or abstain from voting on any agenda based on the full number of votes they had. Shareholders could not divide their votes, except for custodians who were proxy holders of foreign shareholders.
- 3. Proxy holders with the votes cast by their shareholders as specified in the Proxy Form submitted to the Company prior to the commencement of the Meeting do not have to vote during the Meeting. Such votes had already been collected and counted by the Company as indicated in the Proxy Form received during registration.
- 4. In the vote-counting process for each agenda, the votes cast in disapproval or abstention would be deducted from the total votes of the shareholders in attendance and eligible to vote to such agenda. The remaining votes, apart from the votes in disapproval or abstention and the invalid votes, would be considered as votes of approval for such agenda.
- 5. To vote, shareholders or proxies who wish to vote must vote in the Inventech Connect (e-Voting) system. Choose the agenda you want to vote for and then press the "Vote" button, and the system will display all 3 options, namely agree, disagree, and abstain.
 - If you want to cancel your vote, press the "Cancel Vote" button. You can edit your vote until the system closes the result. The Company gives you 1 minute to vote. For any shareholders or proxies who do not vote within the specified time, the Company will consider that you agree with that agenda and when the voting for each agenda has been closed the result of that agenda will be announced to the Meeting later. In the case of shareholders or proxies accepting proxies from many shareholders, the system will display the names of all proxies. Voting shall be done separately for each user account. You can click on the "Change Account" button to access other shareholders' accounts. The previous account will still be counted as the basis for the Meeting.
- 6. In case a participant wants to leave the Meeting, you can press the button "Register to leave the quorum". Your votes will not be counted as a quorum and will be removed from the vote base for all unprocessed agenda items. However, leaving the Meeting during any agenda will not deprive shareholders or proxies of their rights to return to the Meeting and vote on the agenda that has not yet been implemented.
- 7. Asking questions or expressing opinions in the Meeting room

Before voting on each agenda, the Chairman of the Meeting will give the Meeting attendees the opportunity to ask questions or express their opinions on issues related to that agenda. You can select the agenda on which you want to ask questions or express your opinion, then press the "Question" button, in which you can ask via 2 channels:

- Inquire via message: You can type your desired inquiry, then press the "Send" button, whereby the Company will answer questions in the Meeting room on the agenda related to that question. However, if there is a great number of questions sending in, the Company reserves the right to select questions as appropriate, or
- Inquire via video and audio (VDO conference): You can press the button "Conference", then press "OK" to confirm the queue booking. Once authorized by the staff, turn on your camera and microphone. The attendees are required to state their names and surnames and their status as shareholders or proxies before asking questions every time so that the Company can record them in the minutes of the Meeting accurately and completely.

However, the Company reserves the rights to cut the video and audio of the shareholders or proxies who ask or make impolite questions/comments, defame others, or violate any laws, including by infringing on the rights of others or disturbing the Meeting or causing trouble for other attendees.

- 8. In case there are shareholders or proxies who want to ask a lot of questions via video and audio, in order to maintain the duration of the Meeting, the Company would ask the shareholders to ask questions via message. The Company reserves the rights to select questions as appropriate and related to the agenda of this Meeting. For other questions and suggestions that have not been answered at the Meeting, the Company would record the questions and answers as part of the minutes of this Meeting, which will be published on the Company's website within 14 days from the completion of the Meeting.
- 9. In case of failure system during the Meeting, shareholders will receive an email to return to the Meeting through the backup system.

In case of any problem joining the electronic Meeting or using vote counting system, please contact

- Inventech Call Center at Tel: 02-931-9130 or
- Line Official: @inventechconnect

(on business day during 22 - 29 November 2023 at 08:30 – 17.30 hours or until the end of the e-EGM)

Articles of Association of the Company in relation to the EGM

General Meeting

Article 32. The Board of Directors must arrange for the holding of an Annual General Meeting of Shareholders within four (4) months after the end of the Company's accounting year.

All other general meetings of shareholders except that above mentioned shall be called Extraordinary General Meeting of Shareholders which may be summoned by the Board of Directors at any time whenever they think fit. One or more shareholders holding shares in the aggregate number of not less than ten (10) percent of the total number of shares sold, may, by subscribing their names, submit a written requisition to the Board of Directors for calling an extraordinary general meeting of shareholders at any time, provided that subjects and reasons for calling such meeting shall be clearly stated in such requisition. In such case, the Board of Directors shall proceed to call a meeting of shareholders to be held within forty-five (45) days as from the date of receipt of such requisition from the shareholders.

In case the Board of Directors does not hold the meeting within the period as prescribed under paragraph two, the shareholders who subscribe their names or other shareholders holding the number of shares as required may call such meeting within forty-five (45) days from the completion of such period. In this regard, the meeting shall be considered as the shareholders' meeting called by the Board of Directors. The Company shall be responsible for necessary expenses arising from such meeting and reasonably provide facilitation.

In case the quorum of the shareholders' meeting called by the shareholders as prescribed under paragraph three is not formed according to Article 35, the shareholders as prescribed under paragraph three shall be collectively responsible to the Company for expenses arising from such meeting.

Article 33. A place for the holding of any shareholders' meeting can be held at the locality in which the head office of the Company or a neighboring province or at any other places as fixed by the Board of Directors.

Article 34. In case of calling shareholders' meeting, the Board of Directors shall make a letter to call the meeting, specifying the place, date, time, agenda and the matters to be proposed to the meeting, with details as appropriate, specifying clearly that it is the matter for acknowledgement, approval, or considering, as the case may be, and opinion of the Board in such matter and send to shareholders and registrar to acknowledge, for not less than 7 days before meeting date and advertise the notice to call the meeting in newspaper or via electronic media for 3 consecutive days before the meeting date for not less than 3 days in compliance with relevant laws prescribed by the Registrar.

Article 35. At any general meeting of shareholders, the presence of not less than twenty-five (25) shareholders and their proxies (if any) or not less than one-half (1/2) of the total number of shareholders, whichever is lesser, with the aggregate number of not less than one-third (1/3) of the total number of shares sold is required in order to constitute a quorum.

If within an hour from the time appointed for holding the general meeting of shareholders the requisite quorum is not constituted, such meeting, if summoned upon the requisition of the shareholders, shall be dissolved. If the meeting of shareholders is not summoned upon the requisition of the shareholders, another meeting shall be summoned and the written notices calling another meeting shall be sent to the shareholders no less than seven (7) days before the meeting date and, at such subsequent meeting, no quorum is required to be constituted.

Article 36. A resolution put to the vote of the general meeting shall be decided as follows:

- (1) Every shareholder shall have one vote per share.
- (2) In a normal case, a majority of the votes of the shareholders who present at the meeting and cast their votes is required. In the case of a tie, the presiding chairman shall have a casting vote.
- (3) Any of the following cases shall be resolved by not less than three-fourths of the votes of the shareholders who present at the meeting and are eligible to vote by votes.
 - (a) the sale or transfer of business of the Company, in whole or in essential part, to other person;
 - (b) the purchase or acceptance of transfer of business of other company or private company to be the Company's own;
 - (c) the entering into, amending, or terminating a lease of business of the Company in whole or in essential part; entrusting other person with the management of the Company; or amalgamating business with other persons with the objective to share profit and loss.

Additional Provisions

Article 49. In case the Company, or subsidiary companies agree to do connected transactions or transactions related to acquire, or distribute assets of the Company, according to the meaning specified according to the notification of Stock Exchange of Thailand enforced with connected transaction of registered company, or acquiring or distributing of assets of the registered company, as the case may be, the Company shall comply with the criteria and methods notified and specified in such matter.

Guidelines for attending of Electronic Meeting by Inventech Connect

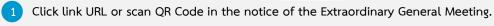
Shareholders and proxies wishing to attend the Meeting can proceed according to the procedure for submitting the request form to attend the Meeting via electronic means as follows:

Step for requesting Username & Password from via e-Request system

1. The Shareholders must submit a request to attend the Meeting by Electronic Means via Web Browser at https://app.inventech.co.th/TTA095248R/#/homepage or scan QR Code as shown in the picture



and follow the steps



Choose type of request for request form to complete 4 steps as follows:



Step 1 Fill in the shareholder's information

Step 2 Fill in the information for verification

Step 3 Verify via OTP

Step 4 Upon successful transaction, the system will display information again to verify the accuracy.



- Please wait for an email information detail of meeting and Password
- 2. For Shareholders who would like to attend the Meeting either through the electronic means by yourself or by proxy who is not the provided Independent Directors of the Company, please note that the electronic registration will be available on business days from 22 November 2023 at 8:30 hours and shall be closed on 29 November 2023 until the end of the Meeting.
- 3. The electronic conference system will be available on 29 November 2023 at 11:30 hours (2 hours before the opening of the Meeting). Shareholders or proxy holders shall use the provided username and password and follow the instruction manual to access the system.

Appointment of Proxy to the Company's Directors

For Shareholders who authorize one of the Company's Directors to attend and vote on his or her behalf, the shareholders can submit a request to attend the Meeting by electronic means of the specified procedures or send the proxy form together with the required documents to the Company by mail to the following address. The proxy form and required documents shall be delivered to the Company by 24 November 2023 at 17.00 hours.

Thoresen Thai Agencies Public Company Limited

Company Secretary Department

26/26-27 Orakarn Building, 8th Floor, Soi Chidlom, Ploenchit Road, Lumpinee, Pathumwan, Bangkok 10330

If you have any problems with the software, please contact Inventech Call Center



02-931-9130



@inventechconnect



Report a problem @inventechconnect



The system available during 22 – 29 November 2023 at 08.30 hours – 17.30 hours

(Specifically excludes holidays and public holidays)

Installation Guide for Webex Meetings

For using via PC/Laptop, not required to install application. For using via Mobile, installation steps are as follows.

For IOS Operating System

- 1 Go to Application App Store
 - 2 Search Webex Meetings



- 3 Click "GET" for install application.
- 4 Please wait until to download is complete.
- 5 Finish the application has installed it will appear on your smart phone.

For Android Operating System

- 1 Go to Application Play Store
- 2 Search Webex Meetings



- Click "INSTALL" to install application.
- 4 Please wait until the download is complete.
- 5 Finish the installed application icon will appear on your smart phone.

Step for registration for attending the Meeting (e-Register)

- 1 Click registration link URL for joining Meeting from email.
- 2 Insert username and password or request OTP to login.
- 3 Click "Register" button. The vote will be registered and counted as a quorum.
- 4 Then click "Join Attendance" button.
- 5 Click "Watch Meeting" button.



- 6 Click "Open Webex" button.
- 7 For PC/Laptop: Please fill in the details to register to watch the live broadcast via the Webex Meetings Application as follows:
 - 7.1 Fill in the Name and Email Address to match the information you submitted in the request form.
 - 7.2 Click "Next" button.
- 8 Click "Join" button to watch the live broadcast.
- 6 For Mobile/iPad: Please fill in the details to register to watch the live broadcast via the Webex Meetings Application as follows:
 - 6.1 Fill in the Name and Email Address to match the information you submitted in the request form.
 - 6.2 Click "OK" button.
- 7 Click "Allow" button to accept microphone access.
- 8 Click "Join" button to watch the live broadcast.



Step voting process (e-Voting)

For PC/Laptop

- 1 Click "Continue" button on menu "Multimedia Viewer".
- Insert email and password that you received from your email or request OTP.
- Click "Login" button.
- 4 Then click "Join" button.
- 5 Select agenda that you want to vote.
- 6 Click "Vote" button.
- 7 Choose your vote.
- B The system will display your latest vote status.



For Mobile/iPad

- 1 Click "Participants" or symbol
- 2 Click menu "Chat" and choose message from Inventech Connect (Android) or click on "Chat" or Symbol (iOS)
- 3 Click link in the chat message.
- 4 Click "Continue" button.
- 5 Insert email and password that you received from your email or request OTP.
- 6 Click "Login" button.
- 7 Then click on "Join" button.
- 8 Select agenda that you want to vote.
- 9 Click "Vote" button.
- 10 Choose your vote.
- 11 The system will display your latest vote status.

To cancel the latest vote, please press the button "Cancel vote" (This means that your most recent vote will be equal to not voting, or your vote will be considered as default vote.) Shareholders can change the votes until the voting session is closed.

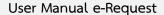
Steps to ask questions via Inventech Connect



- Select agenda.
- Click on "Question" button.
- 1 To ask a question
 - > Type the question then click "Send".
- 2 To ask a question via vdo conference
 - Click "Conference" button.
 - > Click "OK" to confirm your queue.
 - Please wait for the queue before turning on your microphone and camera.

Installation Guide for Webex Meetings and How to use Inventech Connect







User Manual e-Voting

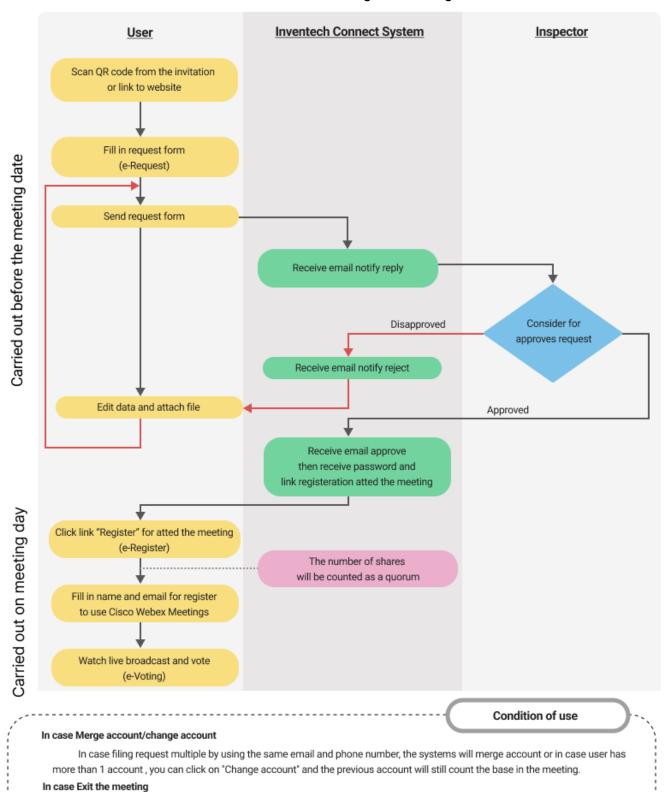
- * Note: Operation of electronic means system and Inventech Connect systems relies on shareholder or proxy' internet system, including equipment and/or program of such equipment. Please use equipment and/or program as follows to use the system:
 - 1. Internet speed requirements
 - High Definition Video: Must have internet speed at 2.5 Mbps (recommended internet speed)
 - High Quality Video: Must have internet speed at 1.0 Mbps
 - Standard Quality Video: Must have internet speed at 0.5 Mbps
 - 2. Equipment requirements
 - Smartphone/Tablet with IOS or Android OS
 - PC/Laptop with Windows or Mac OS
 - 3. Browser requirements: Chrome (Recommended) / Safari / Microsoft Edge
- ** The system does not support Internet Explorer.

You can check the supported device versions at https://help.webex.com/en-us/article/nki3xrq/Webex-

Meetings-Suite-System-Requirements or scan the QR Code



Guidelines for attending e-Meeting



Attendees can click on "Register for exit the quorum", the systems will be number of your shares out from the meeting base.



Proxy Form BFor individuals and juristic persons

- Please sign your name on page 3 and attach a certified copy of I.D. card.
- Please return the entire set of Proxy Form together with the Notification of Meeting page which barcode appeared on it.
- If you wish to assign your proxy to cast the vote on your own behalf at the proxy's own discretion in respect of any agenda, please tick X in a box in front of paragraph (a) in such agenda.
- If you wish to assign your proxy to cast the vote on your own behalf in accordance with your instructions in respect of any agenda, please tick X in a box in front of paragraph (b) in such agenda.

Proxy Form B

(Form Specifying Various Particulars for Authorization Containing Specific Details) Annexed to Notice of Department of Business Development Re: Form of Proxy (No. 5) B.E. 2550 (2007)

		Made at		
		Date	Month	Year
1. I/We				Nationality,
residing/located a	it No.		Road, Tambo	l/Kwaeng ,
				Postal Code
	g a shareholder of Thoresen shares in total which ar	_	_	ny Limited, holding votes as follows:
Ordinary	shares sh	ares in total w	hich are entitled t	to cast votes; and
	shares: - sh			
3. I/We	wish to appoint any one of	the following	<u>gs</u> :	
(1)				age
years, residing/loc	cated at No,		Road, Tambol/Kv	vaeng,
Amphur/Khet	, Pro	ovince	, I	Postal Code, or
Nakharin Village □ (3)	2, Nong Bon Sub-District,Mr. Santi Bangor, aged oi Areesumpun 1, Phahol	Prawet District 76 years, re-	et, Bangkok 10250 siding/located at	g/located at No. 11, Soi Suan b, or No. 73/21 Areesumpun Park b-District, Phayathai District,
	• •	•		ated at No. 9/142, Soi 2/3, nnayao District, Bangkok 10230
Shareholders No.		ednesday, 29	November 2023,	ordinary General Meeting of at 13:30 hours via electronic
4. I/We the following mar		to cast the vo	otes on my/our b	behalf at the above Meeting in
☐ Agenda 1	in the amount of \overrightarrow{USD} : $\Box (a) \text{The proxy is } \epsilon$	50,000,000 to entitled to cast ist cast the vot	Mermaid Marit the votes on my/	assistance in the form of loan time Public Company Limited our behalf at its own discretion. with the following instructions: Abstain
☐ Agenda 2	To consider other busi	nesses (if any)	
□ Agenua 2				our behalf at its own discretion.
				with the following instructions:
	\Box (b) The proxy mu \Box Approve		sapprove	□ Abstain

- 5. If the votes which the proxy casts on any agenda conflict with my/our specified instruction in this proxy form, those votes are invalid and will be regarded as having not been cast by me/us in my/our capacity as the shareholder(s).
- 6. If my/our instruction on voting is not expressly or clearly indicated on any agenda, the Meeting considers or resolves on any matter other than those stated above, or there is any change or addition to the relevant facts, then the proxy will be entitled to cast the votes on my/our behalf at his/her own discretion.

Any acts or performance caused by the proxy at the above Meeting, except voting in contravention of my/our instruction, shall be deemed as my/our acts and performance in all respects.

Signed		Grantor
	(_)
Signed		
Signed	(
Signed	(

Remarks

- 1. A shareholder shall grant a proxy to only one person to attend and vote for on his/her behalf. The number of shares held by a shareholder may not be divided into several portions and granted to more than one proxy in order to divide the votes.
- 2. In case there are more agenda items to be discussed than those specified above, the grantor may make additional authorisation in the Annex to Proxy Form B.

Annex to Proxy Form B

A proxy is granted by a shareholder of Thoresen Thai Agencies Public Company Limited.

For the Extraordinary General Meeting of Shareholders No. 1/2023 to be held on Wednesday, 29 November 2023 at 13:30 hours via electronic means (e-EGM) or such other date, time and place as may be adjourned.

Agenda no. ☐ (a) ☐ (b)	re: The proxy is entitled to cast the votes on my/our behalf at its own discretion. The proxy must cast the votes in accordance with the following instructions: Disapprove Abstain
Agenda no. ☐ (a) ☐ (b)	re: The proxy is entitled to cast the votes on my/our behalf at its own discretion. The proxy must cast the votes in accordance with the following instructions: □ Approve □ Disapprove □ Abstain
Agenda no. ☐ (a) ☐ (b)	re: The proxy is entitled to cast the votes on my/our behalf at its own discretion. The proxy must cast the votes in accordance with the following instructions: □ Approve □ Disapprove □ Abstain
Agenda no. ☐ (a) ☐ (b)	re: The proxy is entitled to cast the votes on my/our behalf at its own discretion. The proxy must cast the votes in accordance with the following instructions:
Agenda no. ☐ (a) ☐ (b)	re: The proxy is entitled to cast the votes on my/our behalf at its own discretion. The proxy must cast the votes in accordance with the following instructions: □ Approve □ Disapprove □ Abstain
Agenda no. ☐ (a) ☐ (b)	re: The proxy is entitled to cast the votes on my/our behalf at its own discretion. The proxy must cast the votes in accordance with the following instructions:

Profiles of Independent Directors who are proposed to serve as a proxy for shareholders

1. Name Mr. Somboonkiat Kasemsuwan

Age 77 years

Position Independent Director

Address No. 11, Soi Suan Nakharin Village 2,

Nong Bon Sub-District, Prawet District,

Bangkok 10250

Date of first appointment 14 November 2016

Conflict of interest in agenda items of this Meeting No conflict of interest in agenda item 1

2. Name Mr. Santi Bangor

Age 76 years

Position Independent Director

Address No. 73/21 Soi Areesumpun 1, Phaholyothin Road,

Samsen-Nai Sub-District, Phayathai District,

Bangkok 10400

Date of first appointment 31 January 2012

Conflict of interest in agenda items of this Meeting No conflict of interest in agenda item 1

3. Name Mr. Cherdpong Siriwit

Age 76 years

Position Independent Director

Address No. 9/142, Soi 2/3, Panya-Ramindra Village,

Panya-Ramindra Road, Kannayao Sub-District,

Kannayao District, Bangkok 10230

Date of first appointment 30 January 2013

Conflict of interest in agenda items of this Meeting No conflict of interest in agenda item 1



Proxy Form C

For Foreign Shareholders who appoint a local custodian in Thailand

Proxy Form C

(For foreign shareholders who appoint a local custodian in Thailand.) Annexed to Notice of Department of Business Development Re: Form of Proxy (No. 5) B.E. 2550

	Made at			
	Date	Month	Yea	r
1. I/We			Nationality	
located at No. ,		Road, Tambol/K	Cwaeng	•
Amphur/Khet	, Province	,	Postal Code	/
in our capacity as the custodian for				,
being a shareholder of Thoresen Thai A	Agencies Public	Company Limite	ed, holding	
shares in total which are entitled to case	t		votes as follows:	
Ordinary shares:	shares in total v	which are entitled	d to cast	votes; and
Preferred shares:	shares in total v	which are entitled	l to cast	votes
2. I/We wish to appoint any or	ne of the follow	ings:		
(1)			age	years,
residing/located at No.	,	Road, Tambol/K	Kwaeng	,
Amphur/Khet,	, Province	,	Postal Code	or
☐ (3) Mr. Santi Bangor , aged Soi Areesumpun 1, Phaholyothin Road, Soi Areesumpun 1	Samsen-Nai Sub- , aged 76 years, 1 o Sub-District, Ka my/our behalf a November 2023 ourned.	District, Phayath residing/located a annayao District, I at the Extraordina 3, at 13:30 hours	ai District, Bangkok t No. 9/142, Soi 2/3 Bangkok 10230 ary General Meeting via electronic means	k 10400, or , Panya-Ramindra g of Shareholders s (e-EGM) or such
following manner: The voting right in all the v The voting right in part of t	•	•	*	xy as follows:
☐ Ordinary shares: ☐ Preferred shares: Total:	shares in to			
4. I/We authorise my/our profollowing manners:		votes on my/our	behalf at the above	ve Meeting in the
☐ Agenda 1 To consider and ap amount of USD 50,				
□ (a) The proxy is entitled to cast the□ (b) The proxy must cast the votes	•			
☐ Approvevotes	☐ Disapprove	votes	a □ Abstain	votes

	Ag	enda 2	To consider other	er businesses (if an	y)		
	 □ (a) The proxy is entitled to cast the votes on my/our behalf at its own discretion. □ (b) The proxy must cast the votes in accordance with the following instructions: 						
			evot	tes 🗆 Disapprove	votes	☐ Abstain	votes
-	-		votes are invalid		genda conflict with ed as having not bee		
		ers or resol	lves on any matter	r other than those	ressly or clearly ind stated above, or the e votes on my/our b	ere is any change	or addition to the
my	/ou	•	*	• •	at the above Meeting I performance in all		n contravention of
				Signed	······································	Gran	ıtor
				Signed	(Prox	y Holder
				Signed	(Prox	y Holder
				Signed		Prox	y Holder

Remarks

- 1. This Form C. is used only if the shareholder whose name is in the shareholders' register is a foreign shareholder who appoints a local custodian in Thailand to keep his/her/its shares in the custody.
- 2. The necessary evidence to be enclosed with this proxy form is:
 - (1) The power-of-attorney granted by the shareholder to the custodian by which the custodian is appointed to sign the proxy form on the shareholder's behalf; and
 - (2) A certification that the authorised signatory of the proxy form is licensed to operate the custodial business.
- 3. A shareholder may grant a proxy holder to only one person. The number of shares held by a shareholder may not be divided into several portions and granted to more than one proxy in order to divide the votes.
- 4. In case there is other business to be discussed in addition to those specified above, the grantor may make additional authorisation in the Annex to Proxy Form C.

Annex to Proxy Form C

A proxy is granted by a shareholder of Thoresen Thai Agencies Public Company Limited.

For the Extraordinary General Meeting of Shareholders No. 1/2023 to be held on Wednesday, 29 November 2023 at 13:30 hours via electronic means (e-EGM) or such other date, time and place as may be adjourned.

Agenda Item re: □ (a) The proxy is entitled to cast the votes on my/our behalf at its own discretion. □ (b) The proxy must cast the votes in accordance with the following instructions: □ Approve with votes □ Disapprove with votes □ Abstain with	
Agenda Item re: □ (a) The proxy is entitled to cast the votes on my/our behalf at its own discretion. □ (b) The proxy must cast the votes in accordance with the following instructions:	
 □ Approve with votes □ Disapprove with votes □ Abstain with Agenda Item re: □ (a) The proxy is entitled to cast the votes on my/our behalf at its own discretion. □ (b) The proxy must cast the votes in accordance with the following instructions: 	
 □ Approve with votes □ Disapprove with votes □ Abstain with Agenda Item re: □ (a) The proxy is entitled to cast the votes on my/our behalf at its own discretion. □ (b) The proxy must cast the votes in accordance with the following instructions: □ Approve with votes □ Disapprove with votes □ Abstain with 	
Agenda Item re: □ (a) The proxy is entitled to cast the votes on my/our behalf at its own discretion. □ (b) The proxy must cast the votes in accordance with the following instructions: □ Approve with votes □ Disapprove with votes □ Abstain with	
Agenda Item re: ☐ (a) The proxy is entitled to cast the votes on my/our behalf at its own discretion. ☐ (b) The proxy must cast the votes in accordance with the following instructions: ☐ Approve with votes ☐ Disapprove with votes ☐ Abstain with	

Profiles of Independent Directors who are proposed to serve as a proxy for shareholders

1. Name Mr. Somboonkiat Kasemsuwan

Age 77 years

Position Independent Director

Address No. 11, Soi Suan Nakharin Village 2,

Nong Bon Sub-District, Prawet District,

Bangkok 10250

Date of first appointment 14 November 2016

Conflict of interest in agenda items of this Meeting No conflict of interest in agenda item 1

2. Name Mr. Santi Bangor

Age 76 years

Position Independent Director

Address No. 73/21 Soi Areesumpun 1, Phaholyothin Road,

Samsen-Nai Sub-District, Phayathai District,

Bangkok 10400

Date of first appointment 31 January 2012

Conflict of interest in agenda items of this Meeting No conflict of interest in agenda item 1

3. Name Mr. Cherdpong Siriwit

Age 76 years

Position Independent Director

Address No. 9/142, Soi 2/3, Panya-Ramindra Village,

Panya-Ramindra Road, Kannayao Sub-District,

Kannayao District, Bangkok 10230

Date of first appointment 30 January 2013

Conflict of interest in agenda items of this Meeting No conflict of interest in agenda item 1